
Young Gun's Great Texas Balloon Race Championship



Competition Rules

June 16-18, 2023 Longview, Texas

Table of Contents

Contents

SECTION I – EVENT DETAILS	2
CHAPTER 1 - OBJECTIVES	8
CHAPTER 2 – ENTRY CONDITIONS	8
CHAPTER 3 - BALLOON QUALIFICATIONS	9
CHAPTER 4 - ORGANIZATION OFFICIALS	10
CHAPTER 5 - COMPLAINTS & PROTESTS	11
CHAPTER 6 – LOGGERS	14
CHAPTER 7 - MAPS	15
CHAPTER 8 – PROGRAM, BRIEFINGS	16
CHAPTER 9 - LAUNCH PROCEDURES	18
CHAPTER 10 - FLIGHT RULES	21
CHAPTER 11 - LANDINGS	22
CHAPTER 12 – GOAL, TARGET, MARKER, TRACK POINT	23
CHAPTER 13 - PENALTIES	26
CHAPTER 14 - SCORING	27
CHAPTER 15 - TASKS	29
APPENDICES	34
APPENDIX A - CODE OF CONDUCT	34
Index 37	

SECTION I - EVENT DETAILS

I. 1 TITLE

The Event shall be known as Young Gun's Great Texas Balloon Race Championship

I. 2 Sanction

The HACD has endorsed the scores for entry into the National Eligibility List

I. 3 ORGANIZATION

The event is organized by the Great Texas Balloon Race (GTBR)

I. 4 CORRESPONDENCE

All entries and official correspondence should be addressed to:
Sherry Rand
Great Texas Balloon Race, Inc.
P.O. Box 3988
Longview, TX 75606-3988

903-753-3281

I. 5 PERSONNEL

Event Director Bill Bussey Weather Officer **Brad Temeyer** Sam Parks Safety Officer **Bruce Bussey** Champ, Director **Deputy Director** Steward **Andy Baird** Henry Rosenbaum JC Smith Chief Scorer **Chief Measurer** Mark Dulweber

I. 6 PLACE

The Event will be held in Longview, Texas

I. 7 DATES

The Event will run from June 16-June 18, 2023

I. 8 PROTEST FEE

The protest fee to accompany a protest is \$100.00 cash.

I. 9 LANGUAGE

In the rules the masculine form is used as a standard. Wherever you find the masculine form, it is implied that the feminine form is included.

I.10 PARTICIPATION

The Event is open to pilots 29 years old or younger, member in good standing of the BFA/HACD, who qualify under conditions detailed in the registration materials provided. All pilots must meet the requirements of the Great Texas Balloon Race.

I.11 CLOSING ENTRY DATE

The closing entry date for the Event is April 21, 2023

I.12 ACKNOWLEDGEMENT OF RESPONSIBILITY AND ASSUMPTION OF RISK

- I.12.1 A competitor, by entering the event, acknowledges awareness of, and agreement with, the responsibility legally transferred to the pilot in command under the Federal Aviation Regulations (FAR's) about the personal decision to fly his balloon and any bodily injury or property damage resulting therefrom is solely the pilot's liability.
- 1.12.2 The competitor acknowledges that none of the flights are mandatory and that all flights will be made at the sole discretion of the competitor. Competitor's decisions as pilot in command may affect his standings in competitive events and any awards or prizes to which the competitor might otherwise be entitled if choosing not to fly.
- 1.12.3 The balloon and other property of a competitor shall always be at risk of the competitor. By entering the Event a competitor agrees to waive all claim for injury to himself or loss or damage to his property.

I.13 INSURANCE

Each balloon and competitor shall be insured against all claims by third parties to a minimum of \$100,000 per passenger, \$100,000 property damage and a minimum limit of \$1,000,000.00 combined single limit coverage on the operation of their balloon. The competitor shall produce documentary evidence of this insurance valid for the period of the Event covering any balloon which he may fly.

SECTION II - COMPETITION DETAILS

II. 1 CONTEST AREA (7.1)

The competition map will consist of a paper map created by BalloonMaps.com using these specifications: WGS84, UTM Grid System, MN (2.0 degrees E). Digital map will be available to download at www.watchmefly.net

The contest area will be the entire competition map except for areas designated as out of bounds. Any changes will be published on the Official Competition Map and posted on the Official Notice Board. The contest area is as shown on the map and defined as:

- From the North the gridline 1200
- From the West the gridline 1800
- From the South the gridline 7900
- From the East the gridline 5200

II. 2 OUT OF BOUNDS (7.2)

The detail of out of bounds will be printed on the Official Competition Map and changes will be posted on the Official Notice Board.

II. 3 PZ LIST (7.3)

The details of Prohibited Zones will be printed on the Official Competition Map and changes will be posted on the Official Notice Board and written supplements will be distributed at task briefings as changes occur.

II. 4 COMMON LAUNCH AREA(S) (9.1.1)

Common Launch Points will be posted on the Official Notice Board and written supplements will be distributed at task briefings should changes occur.

II. 5 COMMON LAUNCH POINT(S) (9.1.2)

Common Launch Points will be posted on the Official Notice Board and written supplements will be distributed at task briefings should changes occur.

This data may be changed before the event and the final information will be published on the Official Notice Board and covered in the General Briefing.

II. 6 LANDOWNER'S PERMISSION (9.3)

Landowner's permission must be obtained for each launch/landing and if several competitors launch/land at the same location, each competitor must ask for permission. Pilot must obtain landowner name, address and phone number.

Public areas such as public parks, schools and industrial areas are considered as places without need for permission for take-offs or landings. Landowner permission is not required if the basket and retrieve vehicle is on a public road or driveway and the envelope is laid out in a field which is not fenced and not cultivated and no damage is done. Traffic may not be obstructed. Church property may also be used in this manner as long as no basket or retrieve vehicle is on grassy areas.

These provisions and instructions are subject to change before or during the event any time by announcements by the Event Director.

II. 7 LIVESTOCK AND CROP (10.6)

Any special notes will be made available during the general pilot briefing and on the Official Notice Board. Pilots are flying under provisions of a standard FAA Waiver requiring flight no closer than 200' to any structure, person, livestock, or vessel.

II. 8 DRIVING LAW (10.11)

All participants are required to follow Texas laws and regulations. Texas does require seat belts to be used by all occupants. Occupants under 8 years of age and under 4'9" must be in an approved child passenger safety seat system. Riding in the back of an unenclosed cargo storage area or truck or trailer is illegal for persons under age 18. Open containers of alcohol are not permitted. Texting while driving is illegal across the state of Texas. The law prohibits

motorists from reading, writing, or sending electronic messages while driving.

II. 9 AIR LAW (10.14)

When flying over congested areas, persons, livestock or property, competitors must follow the restrictions issued by the FAA in the Event Waiver. Violation of this rule will result in a penalty. The entire contest area will have 8,000 ft. MSL as a maximum altitude (Blue PZ) during competition flights. This may be subject to change before or during the event by announcements of the Event Director.

II.10 RECALL PROCEDURE (10.15)

Primary recall will utilize voice messaging using **REMIND.** These text messages will utilize the phone numbers of the Pilot and Crew Chief provided to the organizer at or before registration. Additional or backup recall may use aircraft radios (123.5 frequency).

II.11 VERTICAL SPEED (10.2) (APPENDIX C)

All logger tracks will be checked using the Balloon Safety Analyzer. Competitors exceeding the limits of vertical speed below will be penalized:

Limit	3D Proximity	Relative Vertical Speed
Limit 1	25 m	3 m/s (590 fpm)
Limit 2	50 m	5 m/s (984 fpm)
Limit 3	75 m	8 m/s (1574 fpm)
Limit 4	Exceeding the absolute vertical	ascent speed of 8 m/s will be penalized.

II.12 GOALS SELECTED BY A COMPETITOR (12.2)

- II.12.1 In the case of goals selected by competitors, pilots are allowed to select any coordinates on the competition map, using the 8-digit format (xxxx/xxxx). Hard target 4-digit method is accepted.
- II.12.2 Unless a minimum altitude is specified on the TDS, no goal selected by a competitor shall be:
 - a) Within a built-up area (designated areas on competition map)
 - b) Within a blue PZ (minimum altitude exception does not apply)
 - c) Within 200 meters of:
 - i. A Red PZ
 - ii. A Red Road (measured from the Red Road center line to the outer edge as shown on the map).
 - iii. A power line shown on the competition map.

II.12.3 Declaration methods:

a) Pilot Declared Goals (PDG)

- i. A written declaration may be submitted by the pilot at the conclusion of the task briefing or at a later time as specified on the TDS
- ii. Text or other electronic methods of declaration as specified on the TDS
- iii. Electronic declaration using the Balloon Live App as specified on the TDS.
- iv. A competitor who wishes to revise his declaration may deposit/text a further declaration, within the declaration time, provided it is clearly marked to distinguish it from any previous declaration(s).
- v. If no goal meeting the requirements of II.12 and II.26 is declared the competitor will not achieve a result. If more goals are declared than are permitted, the competitor will be scored to the least advantageous valid goal.

b) Fly On (FON)

- i. The competitor must clearly declare his Fly On goal (s) either on the previous marker or on a properly submitted written declaration at a time and location specified in the TDS. The declaration can take place at any time prior to achieving a mark or valid track point on the previous task.
- ii. Any valid declaration on the marker will invalidate all other declarations.
- iii. A written declaration may be submitted by the pilot at the conclusion of the task briefing or as indicated on the TDS.
- iv. A valid written declaration may be made in writing to an official at the previous MMA as described on the TDS. This declaration form must be signed by the competitor and will be time-stamped when submitted by the designated crew person. Each competitor shall have the sole responsibility for competing his declaration and submitting it to officials or supervise his crew in turning in the declaration on his behalf. The pilot has the ultimate responsibility for all declarations and any errors or late declarations received in this manner will not serve as reason for protest.

v. If no valid goal is declared, the competitor will not receive a result. If more goals are declared than are permitted, the competitor will be scored to the least advantageous valid goal.

These instructions are subject to change before or during the event anytime by announcements by the Event Director.

II.13 LOCATION OF OFFICIAL NOTICE BOARD (5.11)

The Official Notice Board will be available online at Watchemefly.net. Electronic notification of postings to the ONB may be made using a text messaging system (Remind) A secondary Official Notice Board may be located at the Maude Cobb Event Center.

II.14 COMMUNICATION TIMES (5.3)

Replies to general inquiries or complaints will be posted immediately as available on the Official Notice Board at Watchmefly.net. An electronic notification may be made using a text messaging system (Remind). Timing requirements of 5.6.2 will start at the time of the ONB posting.

II.15 PUBLICATION TIMES ON THE LAST FLYING DAY (5.6.3)

All scores, complaints, responses to complaints, protests and jury reports will be posted immediately as available. Electronic notification of postings to the ONB may be made simultaneously using a text messaging system.

II.16 FLIGHT CREW

Flight crew MAY NOT throw the marker(s) and may not be pilot in command of the aircraft until the completion of all tasks. All flight crew must be under the age of 30 for a Junior Championship.

II.17 DETAILS FOR THE USE OF GPS-LOGGERS (See Chapter 6)

a) Balloon Live Logger and App:

The Logger used in this event is the Balloon Live Sensor with Bluetooth connection to the Balloon Live App. Competitor must provide their own Balloon Live Sensor or one will be loaned to you.

b) Configuration:

The sensor configurations will be automatically loaded when the competitor registers for the event on Watchemefly.net. These settings will only be available for change by event staff throughout the Championship.

The setup for the Championship will be:

Competition name Young Guns Championship

Logging time interval 1 second

UTC offset (seconds)
 -5H (-18,000 seconds)

Allow Multiple marker drops inactivate
 Allow Multiple goal declarations activate
 Declaration format 4x4
 Altitude Unit: Barometric
 Geodetic System (position format) UTM WGS84

Multiple recording devices may record the flight at the same time. The first started recording will be considered as the primary recording and will be used for scoring. Flight tracks are saved in three locations to help ensure accessibility: BalloonLive Sensor SD card, BalloonLive App and watchmefly.net once the phone or tablet is online.

c) Operation Mode:

Start the app "Balloon Live" and log in with your Watchmefly credentials using the user menu at the top rifght. Then select the application mode:

Training Mode

To test the app in training flights, select the "TRAINING" mode in the 'actions menu' (top right). This mode must be used to familiarize yourself with the app. No competition data (tracks, declarations and marker drops) is stored and transmitted while in training mode.

Competition Mode

To enter competition mode, select the appropriate competition from the available competitions in the

'user menu'. When entering competition mode, the latest competition data is retrieved from the server. The device must be online to do this. It is recommended to load the competition data during flight preparation.

The connection of a Balloon Live sensor is mandatory for all flights. Please make sure the sensor is connected using Bluetooth before entering competition mode.

To start the flight (recording), the latest flight data must also be loaded from the server. This flight data is valid for 5 hours only. Therefore, it is recommended to be online within the last 5 hours before the start of the recording, or just before start, to load the flight data. Normally, the new flight data is available latest at the briefing.

Tap the red button at the bottom of the screen to start a new flight recording and transmitting the track data to the server.

d) Handling by Competitor

- Throughout the event the competitor is responsible for storing, charging, handling as well as the proper function of the devices used (phone, tablet, sensor, etc.)
- The latest version of the Balloon Live App and sensor firmware must be used.
- The Balloon Live App and sensor must be started 10-15 min before the intended take-off to allow proper GPS initialization. The recording must also be started soon after by tapping the red button.
- The competitor is considered entering the competition flight according to the selected TDS with the start of the track recording and the take off.
- The recording device and Balloon Live sensor must remain attached to the basket (uprights or basket edge) to ensure optimum GPS reception. The competitor is responsible to ensure placement providing proper satellite reception.
- The Balloon Live App must remain in the foreground on the recording device (phone, tablet) to avoid any recording interruption.
- Declarations must be made in 4/4 format unless otherwise stated in the TDS.
- Altitudes do not need to be declared unless otherwise stated in the TDS. Altitudes must be indicated with the minimum needed digits.
- Goal declarations are registered at the time when the "DECLARE X" button is pushed. (X is the number
 of the marker)
- 5-10 minutes after landing track recording must be stopped in the action menu at the top right in the Balloon Live App. For the transfer of the data, please leave the App open in the foreground (with flight stopped and see under point f) below.
- Each pilot is responsible for the safe and undamaged return of a rented/loaned GPS sensor supplied by the HACD. Damage to, or loss of a HACD provided Balloon Live Sensor or related accessories will result in the pilot being assessed a charge of up to \$500. If a charge is assessed, it must be paid prior to another official logger being provided.

e) Scoring

- Unless otherwise stated on the TDS, an electronic mark is mandatory for each task where no valid mark has been achieved by physical marker.
- In case the same logger-goal is declared more than once the last valid declaration will be used.
- If an electronic mark is used more than once the first mark will be used.

f) Track Data

- The track data is transferred to the server automatically if a data connection is available during flight or
 when made available after the flight. To resume the data transfer later after the flight, reopen the App
 and transmission will start within a minute. Make sure all track points are sent before closing the App or
 disconnecting the internet connection of the device.
- The upload icon at the top left will indicate if the automatic upload is in progress. The color of the icon shows the number of the remaining track points to upload: red= more than 100, yellow= between 30 and 100, white = less than 30. Make sure all track points are sent before closing the App or disconnecting the internet connection of the device.
- The track must be transferred to the server no later than 6 hours after the flight has been started. For tracks that are transferred later, the competitor will be penalized by 10 competition points per minute (or part) late (in the last task).

g) Recommendations

- Use the App with cellular data or mobile hotspot so that data is transferred immediately. This will assure
 that tracks, declarations and electronic marker drops are backed up in real time should your device be
 damaged before doing so.
- Use a power bank to avoid problems with the battery capacity of your device, but be aware of excess

heating associated with charging while in use.

- Run the Balloon Live App on a dedicated phone or tablet. Using a device while multitasking is not recommended.
- Make sure the App is connected and has a Sensor position before starting a flight.
- The App should always be kept in the foreground on your device to make sure the recording is done completely.

II.18 DETAILS FOR TIME LIMITS (rest hours, see 5.6)

The hours between 10:00 PM and 6:00 AM local time will be disregarded for the purpose of the time limits of complaints and protests. The total rest period for the day shall be a minimum of eight (8) hours.

II.19 LOST MARKER (12.15.3)

Competitors will be charged \$20 for each lost marker. Lost marker fees must be paid prior to the first briefing following the flight in which the marker was lost.

II.20 BALLOON SIZE (3.3)

The maximum size balloon permitted is AX8 (3000cbm/105000cf).

II.21 ASSESSED MARK (NOT USED)

II.22 ALTITUDE (6.9.2)

The Balloon Live Sensor will use barometric altitude.

II.23 SCORING FORMULA (14.5 AND 14.6)

The Event will be scored using **Proportional (14.5) scoring**

II.24 2D / 3D SCORING ALTITUDES

The separation altitude between 2D and 3D scoring is 1200' MSL.

When goals or targets on the ground are used, results based on track points will be the:

- 3D-distance to the point at the separation altitude above the goal/target if the track point is above the separation altitude
- 2D-distance to the goal/target if the track point/electronic mark is at or below the separation altitude.

When goals/targets above the ground are used, results based on track points will be 3D-distance

II.25 COMPETITION STRUCTURE (6.1)

The competition will be conducted using, limited area scoring and loggers, and logger only scoring. The method for scoring will be listed on the TDS.

II.26 MAP COORDINATES

The basic map coordinate of the UTM map with WGS84 datum is: 15S (Zone reference, where 15 = zone and S = latitude band) 336520 (6-digit Easting) 3597260 (7-digit Northing)

To identify a point on the competition map, the coordinates must be written in one of the following formats:

- Since the competition area is completely in one zone, the zone reference may be omitted.
- 6-7 format: this complies with the standard UTM grid format. First six digits easting and second, seven digits northing. (e.g. 336520 / 3597260)
- 4-4 format: this format uses two times four-digits. First four digits easting and the second four digits northing. (e.g. 3652 / 9726) leaving out the 1m digit.
- A target list number according to the list provided for the competition at hand.

Coordinates may be written in one of the following formats:

- Since the competition area is completely in one zone, the zone reference may be omitted.
- Easting may be written with a leading 0 (zero) making it 7 digits.
- Easting's may be separated from Northing's by: a carriage return (= new line), by a blank space, by the minus character or the slash character. In all cases the parts of the coordinates shall be clearly separated and with Easting's first.

SECTION III - RULES

CHAPTER 1 - OBJECTIVES

1.1 OBJECTIVES

The objectives of the Event are:

- To determine the Young Gun Champion Pilot
- To stimulate the development of aerostation by a comparison of performance of pilots and aerostats;
- To reinforce friendship among aeronauts.

1. 2 DEFINITION OF CHAMPION

- 1. 2.1 The Young Gun Champion shall be the competitor who has the highest aggregate score at the end of the event.
- 1. 2.2 To be recognized as the Young Gun Champion, there shall be a minimum of three (3) tasks completed with at least one result from each for the championship to be valid.
- 1 2.3 To be recognized as a Young Gun Great Texas Balloon Race Champion a minimum of three (3) tasks and one flight must be completed with at least one result from each task for the championship to be valid.

1.3 INTERPRETATION OF ENGLISH WORDING

- 1.3.1 **"Shall"** and **"must"** mean the application is mandatory. Failure to comply will normally lead to a penalty, disadvantageous interpretation, or other disadvantages.
- 1.3.2 **"Should"** means that the application is recommended. Failure to comply may lead to penalties, disadvantageous interpretation, or other disadvantages.
- 1. 3.3 "May" means that the application is optional.

1.4 DOCUMENTATION

The following documents will be inspected when competitors register on arrival at the Event:

- a) Pilot Certificate
- b) Pilot Logbook
- c) Balloon Logbook
- d) Certificate of Airworthiness
- e) Certificate of Registration
- f) Certificate of Insurance

CHAPTER 2 - ENTRY CONDITIONS

2.1 COMPETITOR

A person entered and competing in the event.

2. 2 COMPETITOR'S RIGHTS OF REPRESENTATION

- 2. 2.1 Members in good standing and not on probation with the BFA/HACD are eligible to compete in BFA events.
- 2. 2.2 Special invitational sporting events can be held in the following categories:

JUNIOR Where all persons on board of the aerostat, except for competition officials, must be aged less than 30 years of age at the start of the event (General Briefing).

2.3 QUALIFICATION

Each pilot-in-command shall meet the requirements of the organizer and the BFA/HACD Policies and Regulations.

2. 4 SPORTING LICENSE (NOT USED)

2.5 ENTRY

The completed entry form and entry fee for each competitor must reach the organizers by the closing entry date, except in the case of extra places offered by the organizers. The entry fee may or may not be refundable.

2. 6 ACKNOWLEDGEMENT

A competitor who has not received acknowledgement of their entry within fourteen days after the closing entry date should make inquiries of the organizer.

2.7 ACCEPTANCE OF CODE OF CONDUCT, RULES AND REGULATIONS

All entrants and competitors are expected to know, understand, and abide by the competition Rules and Regulations for this event. In addition, the competitors are required to know, understand, accept and abide by the Code of Conduct, and by entering are deemed to accept without reservation. They should appreciate that they should compete in a sporting manner and that their behavior must be beyond reproach. Violations will be penalized up to 1000 competition points and may lead to disqualification from the task or Event.

2. 8 RELEASE OF LIABILITY

- 2.8.1 The competitor, by entering the event, agrees that the organizers and sponsors of this event, competition officials, Balloon Federation of America, BFA/HACD, owner of any site, officers, trustees, agents and/or members of these entities are providing the competitor with the facilities and means for participation in this event and in no way do they supersede the responsibility of the pilot in command as stated in the FAR's, or otherwise.
- 2.8.2 The competitor releases the aforementioned from liability for their actions or inactions in relation to the event which may arise out of or result from or in any manner relate to the balloon flight or activity in which the competitor participates as a pilot in command.

2. 9 LIABILITY TO THIRD PARTIES

By entering the Event, a competitor assumes all liability for injury, loss or damage to third parties or their property caused by himself or his crew.

2.10 SAFETY

- 2.10.1 Any meteorological report or forecast, or other safety or navigational information is provided in good faith for the guidance of competitors. The event assumes no responsibility for the completeness or accuracy of such information. It is the competitor's decision whether to rely on that information or acquire additional information.
- 2.10.2 Officials may be appointed to regulate the inflation and launching of balloons. However, nothing shall diminish the responsibility of each pilot under this chapter.
- 2.10.3 Recall procedures will be used as described in II.10

2.11 RESPONSIBILITY

Entrants and competitors remain completely responsible for the safe operation of their aerostats at all stages of inflation, launch, flight and landing. **Competitors** must ensure that their crew, equipment, and their own level of skill and experience are suitable for the conditions in their own judgment. A competitor is responsible for all the actions of his crew during the event.

2.12 CONDUCT

Competitors and their crew are required to behave in a sportsmanlike manner, follow the Code of Conduct, and comply with the directions of Event Officials. Inconsiderate behavior, profanity, or unsportsmanlike conduct will be penalized up to 1000 competition points and may lead to task disqualification or may be grounds for expulsion of a competitor. (See APPENDIX A for Code of Conduct.)

CHAPTER 3 - BALLOON QUALIFICATIONS

3. 1 DEFINITION OF BALLOON

- 3. 1.1 Aerostat: a lighter-than-air aircraft
 - Free Balloon: an aerostat supported statically in the air, with no means of propulsion by any power source.
- 3. 1.2 Sub-class AX: free balloons which obtain their buoyancy solely as a result of heating air. The envelope may contain no gasses other than air and the normal products of combustion.
- 3. 1.3 The use of vents which are designed to propel a balloon is prohibited. Turning vents may only be operated in flight for the purpose of orienting the basket. Prolonged or excessive use of the turning vents is prohibited. Penalty 250 to 500 task points

3. 2 FUEL

Each balloon shall carry an adequate fuel supply to ensure completion of the flight with an adequate reserve. The lack of adequate fuel to complete a task shall not be grounds for protest.

3. 3 DESIGNATION OF BALLOON

Each competitor shall designate the balloon he is to fly during the Event. No change of balloon may be made after the

start of the first task briefing except as provided in these rules. The maximum size category is designated in II.20.

3. 4 AIRWORTHINESS

Aerostats flown in the Event must have current certificates of registration and airworthiness, or in place of the later, an equivalent document from the FAA. All required instruments under the guidelines of the aircraft operations manual must be on board. The organizers/officials are empowered to visually inspect and/or reject any aerostat which in their opinion is not of a reasonable standard of airworthiness.

3.5 DAMAGE

- 3. 5.1 If a balloon is damaged during the Event, it may be repaired. Damaged components may be replaced or repaired, except that a complete envelope may be replaced only at the discretion of the Event Director.
- 3. 5.2 The pilot of a balloon damaged while in flight, to the extent affecting its airworthiness (according to the individual balloon's flight manual), is prohibited from continuing in the task(s) and must land at the first practical opportunity. The damage must be reported to the Safety Officer per rule 3.5.3
- 3. 5.3 Any damage to a balloon affecting its airworthiness must be reported to the Safety Officer before it is entered for a further flight, and the balloon may only be flown after appropriate repairs have been made and proper evidence and documentation of such has been provided to the Safety Officer. Penalty: up to 1000 competition points.

3. 6 AUTOMATIC FLIGHT CONTROLS

Any device designed to act as an automatic flight control is prohibited, regardless of the specific nature of the device.

3.7 ALTIMETER

Each balloon shall carry a serviceable altimeter.

3.8 COMPETITION NUMBERS

If utilized the organizer will provide basket banners which will be displayed on opposite sides of the basket during tasks. In addition, all crew vehicles shall be clearly identified on opposite sides with competition numbers, if provided. Penalty is up to 200 competition points applied to the first task of the flight(s).

3.9 BASKET

The term "basket" includes any crew or passenger compartment, regardless of its construction. All sharp objects must be covered to avoid risk to other balloons. When using nylon straps (Zip Tie Straps) to attach basket banners, they must be set (closed) from the inside of the basket. Fuel tanks attached to the outside of the basket must be protected on the bottom ring to ensure there are no spurs or that the surface is covered to protect against any risk to other balloons.

3.10 RETRIEVE

- 3.10.1 Retrieve Crew shall not be within any MMA or within 100m radius of a target except with permission and in the presence of an official. Crews are not allowed to make permanent marks on an intersection (temporary marks are permitted, e.g. paper, chalk).
- 3.10.2 All vehicles used to aid the retrieval of a balloon shall be marked with the competition number.
- 3.10.3 Retrieve vehicles shall not be parked within any MMA or within 100m of a goal/target set by the Director or selected by the competitor unless specifically authorized in the briefing.

CHAPTER 4 - ORGANIZATION OFFICIALS

4. 1 Championship DIRECTOR

- 4. 1.1 The Championship Director will be in overall charge of balloon operations of the event. He may have a deputy director(s) and technical officials to assist him.
- 4. 1.2 The Championship Director is responsible for the good management, smooth, and safe running of the event. He shall make operational decisions in accordance with the rules of the Event. He may penalize or disqualify a competitor for misconduct or infringement of the rules. He shall attend meetings of the jury and give evidence if requested.
- 4. 1.3 In the rules the word "Director" may be used instead of "Championship Director."

4. 1.4 The responsibility of the Event Director is limited to competition operations and the operation of the event in accordance with the Code of Conduct. The responsibility does not include any other activity within the event not related to competition operations.

4. 2 STEWARDS

- 4. 2.1 Stewards are advisors to the Director and, if used, shall:
 - Watch over the conduct of the event and report any unfairness or infringement of the regulations or behavior prejudicial to the safety of other competitors or the public or in any way prejudicial to the sport.
 - Address competitor requests for assistance and inquiries, process complaints and discuss issues with appropriate officials and report findings to the competitor.
 - Investigate protests and assemble information and facts concerning matters to be considered by the Jury.
 - Advise on the interpretation of the rules and regulations and to advise on penalties.
- 4. 2.2 A steward has no executive powers; he must not be a member of the organizing committee. A steward may attend a meeting of the Jury as an observer or witness.

4. 3 JURY DUTIES AND COMPOSITION

- 4. 3.1 Matters of advice, arbitration or rule interpretation shall be the responsibility of the Jury President and the Jury having been appointed in accordance with 4.3.3.
- 4. 3.2 During the event, the Jury deals with protests made by competitors. A Jury member must possess a thorough knowledge of the rules and regulations for the Event. At least one Jury member is to be on site during the competition operations.
- 4. 3.3 In the event of a protest, the Jury President (Chief GTBR Scoring Official Dave Endres) will randomly select two competitors from a list of Young Gun's Great Teas Balloon Race pilots. The potential jury member list will be selected by the Young Gun's Great Texas Balloon Race pilots during the General Briefing. The list consisting of no less than 4 pilots will be posted on the Official Notice Board. In the event a randomly selected jury member has a conflict of interest with the pilot filing the protest, another potential jury member will be chosen until the President has a full jury.
- 4. 3.4 The Jury President has the right to require the Organizer to abide by the published rules and regulations for the Event. If the Organizer fails to do so, the Jury President has the power to stop the Event until a jury meeting has considered the situation.
- 4. 3.5 Absence of a Jury Member In special cases, such as illness or conflict of interest, the Director may accept a replacement. The quorum for a Jury meeting shall be at least two thirds of its total membership.

4. 4 CHIEF SCORER

The Chief Scorer shall be responsible for collecting results and producing scores using the BFA Scoring Software or some other valid method.

4. 5 SAFETY OFFICER

The Safety Officer shall give advice to the Event Director on any matters regarding safety and will be in consultation on weather forecasts and briefings as well as report on any noted changes in weather conditions as noted throughout the flight period. Mandatory operational procedures for the safety officer are contained in the Safety Officer's Handbook (SOH).

4. 6 TECHNICAL SUPPORT OFFICERS

Technical Support Officers are competition officials who are responsible to the Chief Scorer. If utilized, they are responsible for the computer mapping software and verifying the records of each pilot's flight track. Their duties include the downloading of the GPS tracks and they will be responsible for verifying each pilot's recorded track and recording relevant information regarding their flight and performance during the task for the Chief Scorer.

CHAPTER 5 - COMPLAINTS & PROTESTS

5. 1 ASSISTANCE

At any time during the Event, a competitor who is dissatisfied on any matter should first ask the appropriate Official for assistance.

He may ask for his result or points score to be checked, or the calculation to be explained.

If still dissatisfied, a complaint may be made by the competitor to the Event Director or his designated official.

5. 2 COMPLAINT (Also see II.14, .15 and 5.6.1)

- 5. 2.1 The purpose of a complaint is to obtain a correction without the need to make a formal protest.
- 5. 2.2 A complaint is a request by a competitor to the Director, or his delegated official, to investigate any matter in which the competitor is dissatisfied.
- 5. 2.3 A formal complaint must be submitted in writing and will receive a written reply.
- 5. 2.4 Complaints shall be handed or transmitted by the competitor to the Director, or his designated official, who will acknowledge receipt and record the time of receipt.

5. 3 COMMUNICATION (II.14)

Replies to complaints will be posted on the Official Notice Board at fixed times as per Rule II.14

5. 4 PUBLICATION

The Director may at his discretion publish the text of any formal complaint together with his reply. If requested by the competitor, the Director must do this.

5. 5 PROTEST (Also see 5.6.2)

- 5. 5.1 If dissatisfied with the Director's decision on a Complaint made during the Event, a competitor has the right of protest.
- 5. 5.2 Declarations of intention to protest and protests with protest fees shall be handled or transmitted by the competitor to the Event Director, or his designated Official, who will acknowledge receipt and record the time of receipt. These declarations of intent or protests shall be handed in at the Operations Center to an official.
- 5. 5.3 A competitor who has made a protest has the right to make a verbal presentation of his case to the Jury. He may be assisted by an advisor of his choice during this meeting.
- 5. 5.4 The text of all protests and the decisions of the Jury shall be posted on the Official Notice Board.

5. 6 TIME LIMITS

5. 6.1 TIME LIMITS FOR COMPLAINTS (II.18)

- 5. 6.1.1 Complaints must be submitted as soon as possible after the event giving rise to the complaint and must be dealt with expeditiously.
- 5. 6.1.2 Complaints concerning scoring must be made to the Event Director, Chief Scorer or delegated official within eight (8) hours of publication of the official scores for a task. The rest hours defined in the competition details (II.18) will be disregarded for the purpose of the time limits.
- 5. 6.1.3 Publication of a new version of official scores will only extend the complaint time in the matter concerned.

5. 6.2 TIME LIMITS FOR PROTESTS (II.18)

- 5. 6.2.1 A competitor intending to protest shall, within one (1) hour of the reply to his complaint, declare his intention to protest to the Event Director.
- 5. 6.2.2 Within eight (8) hours of the reply to his complaint the competitor shall submit his protest in writing accompanied by the protest fee (I.8). The rest hours defined in the competition details (II.18) will be disregarded for the purpose of the time limits.

5. 6.3 SHORTENED TIME LIMITS FOR COMPLAINTS AND PROTESTS (II.15)

- 5. 6.3.1 Complaints made on or after the last day of the Event must be submitted to the Director within one (1) hour of publication of the official scores.
- 5. 6.3.2 Protests made on or after the last day of the Event must be submitted within one (1) hour of the reply.
- 5. 6.3.3 The Event Director shall announce the publication times for all task scores on the last flying day.
- 5. 6.3.4 Time limits applying to scores published after 1300 on the day before the last flying day will also be reduced to one hour on or after the last flying day of the event.

5. 7 TREATMENT OF PROTESTS

5. 7.1 The Event Director must present any protest to the Jury President without delay. The Jury President will call a

- meeting of the Jury within 24 hours of receiving a protest.
- 5. 7.2 The Jury will hear both sides of the matter of any protest, applying the relevant rules for the event.
- 5. 7.3 The Chairman of the Jury shall report the result and a summary of any relevant considerations in writing to the Event Director without delay, who shall make public the President's report.

5. 8 RETURN OF PROTEST FEE

5. 8.1 The protest fee is returnable only if the protest is upheld or is written prior to the beginning of the effective treatment of the protest, or if it is decided that the protest is well founded.

5. 9 JURY APPROVAL OF SCORES AND PRIZE GIVING

- 5. 9.1 The last action of the Jury President is to verify and approve the competition results of the Event and declare the Event valid providing it has been conducted in accordance with the rules and the decisions of the Jury.
- 5. 9.2 The scores of the event shall be final only after all protests have been dealt with by the Jury and the Jury has ceased its functions. The final scores must be made public before the prize giving is held.
- 5. 9.3 The Jury President shall verify and sign the final total scores before they are made public.

5.10 APPEAL OF DECISION OF THE PROTEST JURY

- 5.10.1 The decision of the Jury or Disgualification may be appealed to the HACD Board, provided:
 - The competitor initiated a complaint and formal protest in accordance with the above rules and in accordance with time limits at the event level
 - b) The appeal is in writing
 - c) The appeal includes all written material related to the original protest and the name of the Jury President, Event Director and Chief Scorer involved in the original decision as well as any material relating to any disqualification, if applicable. Only the original protest and materials presented to the Protest Jury will be considered.
 - d) Information on the selection of the Jury members along with the names of jurors involved in the decision is submitted with the appeal
 - e) The appeal is sent to the Chairman of the HACD within 72 hours of the decision of the Jury or the disqualification decision
- 5.10.2 The appeal will only consider questions and concerns that impact scores being submitted to the National Eligibility List System
- 5.10.3 The Chief Scorer and Event Director shall be immediately informed that an appeal has been filed
- 5.10.4 The decision of the HACD Board shall be rendered within 30 days of the receipt of the appeal.
- 5.10.5 The decision will be relayed by telephone, US mail or e-mail to persons directly affected.

5.11 OFFICIAL NOTICE BOARD (II.13)

- 5.11.1 The Official Notice Board (ONB) is the place where all results, scores, replies to complaints and protests, and other official communications directly relating to the event will be published. It should be marked OFFICIAL NOTICE BOARD.
 - All information posted shall be dated and timed.
- 5.11.2 The ONB will either be on-line or in paper format.
- 5.11.3 All information posted on the paper ONB will be additionally signed.
- 5.11.4 In case of unavailability of the on-line ONB, a fallback paper ONB will be installed and competitors shall be notified. In case of conflict between the on-line ONB and the paper ONB the paper ONB will prevail.

CHAPTER 6 - LOGGERS

6. 1 COMPETITION STRUCTURE

The competition will be conducted as defined in Section II.25. Rules 6.2 to 6.8 apply only to competitions with observers

6. 2-6.8 (NOT USED)

6. 9 GPS-LOGGERS

A GPS Data Logger is a device that logs track and altitude of a balloon. The track points of the log will specify the position (latitude/longitude), the altitude (barometric or GPS altitude as specified in II.22), and a time stamp. Devices enabling competitor's input may additionally be available depending on the type of logger. GPS-loggers may be used in competition as an observation tool to monitor compliance with the rules, for task setting and for achieving a score or result. Competitors must comply with the operational instructions on their use (see II.17).

6.10 HANDLING (II.17)

- 6.10.1 Rules on the handling of loggers are specified in Section II.
- 6.10.2 The competitor will take the logger with him after briefing, turn it on, and attach it to his balloon before take-off on the appropriate spot and in the appropriate manner and location.
- 6.10.3 After landing, the competitor will detach the logger, turn it off, and return it to the Operations Center or other location designated by the Director in briefing.
- 6.10.4 At no time is the competitor allowed to modify the logger's critical settings (see 6.13.3) or interfere with its operation other than specifically instructed by the Director.

6.11 FLIGHT REPORT FORM (FRF) (IF USED)

- 6.11.1 A Flight Report Form (FRF) stating the take-off and landing place and time, estimated task results, landowner related issues, and other relevant data shall be completed and signed by the competitor.
- 6.11.2 The competitor will return the:
 - FRF
 - Logger
 - · Any unused markers

to the designated Official(s) and sign off the return in a log sheet at a location designated by the Event Director during the General Briefing. Any undue delay in returning the above objects may result in a penalty.

6.12 RESPONSIBILITY

The competitor is responsible for any loss or damage between receiving the logger at briefing and return of it after the flight.

6.13 GPS-LOGGER FAILURE (II.17)

- 6.13.1 Reported malfunctions are considered failures only when they can be reproduced after flight. When a failure is found, the officials may ask the competitor to provide his GPS equipment to substitute the missing track information. Not carrying the official logger in the basket or not turning it on does not constitute logger malfunction.
- 6.13.2 If the official logger is not carried in flight, not turned on or turned on after launch, but an approved GPS (see 6.9.2) with a usable track is provided, the competitor will receive a penalty of up to 200 task points on the first task of the flight for a first offense. A competitor penalized under this rule cannot achieve a score less than Group B.

Subsequent offenses will be penalized by no result on logger results and up to 200 task points on marker results.

- 6.13.3 In case both the official track log and the competitor's GPS are not providing the necessary information to establish a result, the competitor will not receive a result based on track points. Marker results will be penalized 200 task points when no official or approved track log is available. It is therefore in the competitor's interest to equip himself with a GPS that provides track information usable for scoring (position, altitude and time in accordance with II.22) and use the same set-up (sampling time interval, map datum, minimum track point memory, etc. in accordance with II.17) as the official logger. A competitor's backup logger recording either GPS or barometric altitude is permitted. Results based on a backup logger with a different altitude setting will not be grounds for protest.
- 6.13.4 An electronic mark recorded by a competitor's GPS equipment can only be used if the equipment has been approved by the Director before the flight or specific rules under Section II have been followed. Otherwise the competitor will be scored to his nearest electronic mark of the official logger, nearest physical mark or landing position, whichever is best. A score to a track point will not be made.

CHAPTER 7 - MAPS

7. 1 CONTEST AREA (II. 1)

An area defined by reference to the official competition map published at the start of the Event. Tasks will not be set, and results will not be measured+, outside this area.

7. 2 OUT OF BOUNDS (II. 2)

The Director may define areas or airspaces as out of bounds. Take-offs or contest landings in OFB areas are prohibited and the competitor will achieve no result in the relevant task. Goal declarations in OFB areas or airspaces will be considered invalid. Competitors cannot achieve a valid mark, valid track point or result in OFB areas or airspaces.

7. 3 PROHIBITED ZONES (PZ's) (II.2 and II. 3)

- 7. 3.1 The Director may define airspace or other areas as prohibited. A mark or track point inside a red, yellow or blue PZ is valid unless the area is defined as OFB. The boundaries and, if applicable, the altitude limits in feet MSL, shall be published in writing for each PZ.
- 7. 3.2 There are three classifications of PZ's: Red, Yellow and Blue.
- 7. 3.3 A Red PZ is restricted airspace and will include an upper altitude limit which a competitor shall not fly below. Ground contact of the inflated balloon is not permitted.
- 7. 3.4 A Red Road PZ identifies restricted airspace surrounding major roadways or interstates. It is measured from the centerline (expressed as a tunnel around the axis) of an interstate or other major highway identified as red roads.
- 7. 3.5 A Yellow PZ is a restricted area where no take-offs, landings or ground handling are permitted.
- 7. 3.6 A Blue PZ is a restricted airspace and will include a lower altitude limit (8,000' MSL) which a competitor shall not fly above. The Blue PZ is considered OFB and infractions will be penalized under Rule 10.14.2

7. 4 PZ's IN FORCE

At each task briefing PZ's will be published as in force or not in force for competition purposes in that flight. This does not necessarily describe their operational activity or status for other aviation purposes.

7. 5 PZ INFRINGEMENT

A competitor violating a PZ in force will be penalized by up to 1000 competition points, proportionally to the offense. See COH for official guidance on calculation of PZ infringement penalty violations.

7.6 MAPS

A competitor is required to carry a competition map, paper or digital, in the basket. All published PZ's, whether in force for the task, and all out-of-bounds areas shall be clearly and accurately marked on the map. An adequate map of aeronautical restrictions must be carried, unless these are also marked on the competition map. A competitor violating this rule will be penalized up to 250 competition points.

7. 7 EARTH TO BE FLAT

For scoring purposes, the earth is flat, and calculations based on the competition map datum and grid system as specified in Section II will be taken as accurate without rounding. Distance calculations will be made in 2-D except

for results explicitly defined otherwise in the TDS.

7.8 MAP COORDINATES

To identify a point on the competition map, the coordinates must be written in eight-digit format (first four digits west/east and the second four digits south/north - Easting then Northing) or one of the formats as defined in Section II. For goal declaration of pre-defined goals, the complete goal number of the published list may be used. Penalty for inappropriate but unambiguous declarations is 100 task points.

7. 9 DEGREE REFERENCE

Unless otherwise stated, directions are expressed in degrees referenced to the grid system printed on the competition map.

CHAPTER 8 - PROGRAM, BRIEFINGS

8. 1 TASK PROGRAM

The Event will consist of a series of tasks. The number and frequency of the tasks and rest periods are at the discretion of the Director. At the first task briefing on the day before the last planned flying day, the Director shall publish the remaining flying program.

8. 2 VALID TASK

- 8. 2.1 A valid task is defined as one in which all entered competitors were given a fair opportunity to make a valid take-off, unless they had withdrawn or had been disqualified.
- 8. 2.2 The Director has the authority to cancel a task(s) for safety reasons and for reasons out of the control of the director at any time before the official status task scores are published.
- 8. 2.3 Tasks are not valid if less than 50% of the competitors take off.

8.3 TASK SELECTION

The Director shall select tasks from those described in Chapter 15. Particular tasks may be set more than once or not at all.

8.4 MULTIPLE TASKS

- 8. 4.1 The Director may set more than one task to be performed on one flight. The tasks will be scored separately, with a winning score of 1000 points (or best positional score per 14.6.2) before penalties for each task. The combination of tasks should aim at the possibility of winning each task independently.
- 8. 4.2 Unless otherwise specified, tasks in a multiple task flight shall be flown in the order indicated in the Task Data, penalty up to 1000 task points in each task.
- 8. 4.3 When markers are used, dropping the marker(s) of a task inside the set MMA indicates the completion of that task and the start of the following task, if applicable. Ground contact penalties of Rule 11.5 within an MMA will be assessed to the task of the MMA.
- 8. 4.4 Competitors missing the MMA or choosing not to drop their marker(s) or when scoring by track points is indicated, are considered flying in the follow-on task if they cross the boundary line (area, grid line, arc, etc.) or boundary time of the follow-on task.
- 8. 4.5 When a task includes a competitor declared center point, (LRN in a circle, 3D shape, etc.), competitors are considered flying in the task if they cross the circumference of the circle or enter the air space defined by the declared center point. No further declarations can be made for the task.
- 8. 4.6 Penalties related to the take-off will normally be applied in the first task. Penalties related to the landing will normally be applied in the last task. Other penalties should be applied in the task in which they were incurred unless this is impossible, in which case they will be divided equally over more than one or all tasks.
- 8. 4.7 Unless track points are used, the Task Data shall specify for each task the marker(s) and/or electronic marks to be used. If no competitive advantage is gained, the penalty for releasing the wrong marker or dropping the wrong electronic mark is 25 task points per task. If more than the allowed number of physical markers are released in a task, the competitor will be scored by track point. If an electronic mark is dropped more than once, the first (1st) electronic mark in time will be scored (for use with BFA Declarations App).
- 8. 4.8 If more than the allocated number of physical markers is released and achieve a valid mark in the task, the competitor will be scored by track point or, if loggers are not in use, to the least advantageous mark. If an electronic

mark is dropped more than once, the first electronic mark in time will be scored.

8. 5 MODIFICATION OF RULES

- 8. 5.1 No further modification, after approval by the BFA/HACD Board, shall be permitted during the Competition Year unless approved by three-quarter majority of the HACD/Board. No such rule addition or modification shall be retroactive.
- The task rules of Section I, II, and III, Chapter 15 are defined as variable rules and changes to those may be made without authorization.
- 8. 5.3 Variations to task rules shall be provided individually to each competitor in writing.

8. 6 GENERAL BRIEFING

A General Briefing on the rules, regulations and all major aspects of the Event will be held before the start of the Event. Attendance at the General Briefing is compulsory for all entrants and Officials. The official competitors list, compiled from the roll call of the entrants taken at the General Briefing, shall be published as soon as practical after the General Briefing, but before the first task briefing. Where a justifiable reason exists, a late entry may be accepted by the Director in consultation with the Jury President, but before the publication of the first scores.

8.7 TASK BRIEFING

- 8. 7.1 Task briefings will be called by the Director at times published on the Official Notice Board. Alternative methods may be used as announced in the General Briefing. At the briefing the following information will be given verbally, by written circular, or by posted notices:
 - a) Meteorological information
 - b) Air traffic and safety information (if any)
 - c) Task Data
- 8. 7.2 Where written information is supplied, adequate study time should be allowed before the briefing proceeds (as specified in the COH).

8.8 TASK DATA

- 8. 8.1 At task briefings the Task Data, preferably in writing, shall be given to competitors. The Task Data sheets (TDS) will contain flight data related to all tasks and individual Task Data.
- 8. 8.2 Flight data:
 - a) Date
 - b) Official sunrise/sunset
 - c) PZs in force
 - d) Launch area
 - e) Minimum distance from ILP to all goals/targets set by director (if applicable)
 - f) Launch period
 - g) Provisional time and place of next briefing
 - h) Solo flight (if directed)
 - i) Search period
 - i) QNH/Barometric Pressure (if needed for logger scoring)
- 8. 8.3 Individual Task Data:
 - a) Marker(s) color to be used (if used)
 - b) Task/Marker order (if other than normal)
 - c) Dropping method (if gravity drop directed)
 - d) Marker Measuring Area (MMA)
 - e) Scoring period, scoring area, and/or scoring airspace (if set)
 - f) Task Data as per task rule

8. 9 SUPPLEMENTARY BRIEFING

If it should be necessary to publish additional or revised information to competitors at the common launch area, a pink flag will be raised at the signals point. The competitor should attend in person or send a responsible crew member to the signals point. The information will be given verbally, and a written copy may be displayed. All competitors will be deemed to have proper notice of the information. Alternatively, an official may circulate a written notice to each balloon and obtain the signature of the competitor or crew member. Supplemental information may also be disseminated electronically via text messaging or special apps.

8.10 ENTRY FOR TASKS

A competitor shall enter a task by answering his name or competition number at roll call at the task briefing. Alternative methods of checking the competitor's attendance may be used.

8.11 LATE ENTRY

- 8.11.1 A competitor may make a late entry at the signals point with a penalty of 50 task points up to five minutes before the start of the launch period, or 100 task points thereafter. Officials will not be available to give a personal briefing except for Air Traffic, safety matters, and PZ's.
- 8.11.2 In tasks where competitors select their own launch areas, late entries shall be made by contacting an official and making arrangements on where to be briefed and receive a task sheet, GPS-logger, weather sheet and markers.

8.12 OFFICIAL TIME

The official time is GPS time corrected for the local time offset.

CHAPTER 9 - LAUNCH PROCEDURES

9. 1 COMMON LAUNCH AREA(S) (CLA) (II. 4)

- 9. 1.1 One or more areas defined by the Organizer and used when the task requires all pilots to launch from a common area. A competitor taking off outside the prescribed common launch area (CLA) will not achieve a result for any of the tasks of that flight. Once his balloon is inflated a competitor may not move his balloon on the CLA except for safety reasons and only after approval from a responsible official.
- 9. 1.2 The Common Launch Point (CLP) is a point in or near the launch area, physically marked on the ground before the beginning of the Event, from which all angles and distances are measured, irrespective of the take-off points of individual balloons. (II. 5)

9. 2 INDIVIDUAL LAUNCH AREAS (ILA)

- 9. 2.1 Individual launch areas are selected by the competitors. The boundary of the Launch Area is a circle of 100-meter radius from the position of the basket at the start of hot inflation.
- 9. 2.2 Competitors must ensure permission has been obtained from the landowner or occupants before driving onto, or launching from, any land which is enclosed or cultivated, or apparently private, or used for agricultural purposes. Penalty for infringement is up to 250 task points.
- 9. 2.3 In tasks where competitors select an individual launch area, the Individual Launch Point (ILP) is the position of the basket at take-off. Unless otherwise stated in the TDS only one take-off is permitted.
- 9. 2.4 In tasks where multiple take-offs are allowed, unless the balloon is deflated, the landing position of the discontinued flight is considered the ILP for the next take-off.
- 9. 2.5 Individual launch areas shall not be selected outside the contest area. Penalty: no result in the first task of that flight.
- 9. 2.6 A balloon inflated in an individual launch area shall not be moved and take-off outside of that launch area unless it is deflated, moved to another launch area and re-inflated. Penalty: no result in the first task of that flight.

9. 3 LAUNCH PROCEDURES (II.6)

- 9. 3.1 The launch director may allocate to each competitor a space in which to prepare and inflate his balloon. He has the authority to regulate the operation of all balloons and vehicles in the launch area. Penalty is up to 200 task points.
- 9. 3.2 Quick-release tie-offs must be used for all balloons inflating in a common launch area and are recommended in individual launch areas.

9.4 VEHICLES

- 9. 4.1 Not more than one vehicle per balloon may be present in the common launch area during the launch period. Penalty: 100 task points.
- 9. 4.2 Vehicles must be driven at suitably reduced speeds within the launch area. The Safety Officer and the Launch Directors may bar from the area any vehicle that is driven inconsiderately.

9. 4.3 No vehicle may enter the common launch area after the advance yellow warning flag has been raised except by permission of a Launch Director or other official. Penalty: 100 task points.

9. 5 COLD INFLATION

Burners may be briefly tested, and cold air may be induced into the envelopes for rigging and inspection, but before permission for hot inflation has been given, there must be no hot inflation, no use of powered fans, and no part of the envelope fabric may be more than two meters off the ground. Fans may be tested or used before the launch period until a flag of any color has been raised. This rule does not apply to ILA.

9. 6 SIGNALS POINT

One or more points at the launch area where flag signals may be displayed and competitor's task declarations, late entries and supplementary briefings take place. Competitors are responsible for keeping observation on the signals point, and its obscuration shall not be grounds for complaint.

9. 7 LAUNCH SIGNALS

9. 7.1 Colored flags shall have the following meanings when displayed at the signals point:

RED No inflation or take-off permitted. Previous permission to take-off cancelled.

GREEN General permission to all balloons to begin hot inflation.

BLUE Permission to 'blue' wave (odd numbered balloons) to begin hot inflation.
WHITE Permission to 'white' wave (even numbered balloons) to begin hot inflation.

YELLOW Five-minute warning.

PINK Supplementary or amended briefing information available at signals point.

BLACK Task cancelled.

VIOLET (Reserve) Meaning as notified at task briefing for a particular task.

9. 7.2 An audible signal may be given to draw attention to changes of flag signals.

9. 8 PUBLIC-ADDRESS

Unless the Director has specified at the task briefing that the public-address system will be used, any information given over the public-address system is of no effect for competition purposes.

9. 9 LAUNCH PERIOD

Take-off may not be made before or after the launch period. Any take-off made outside the launch period, except under rule 9.12, will be subject to a penalty of 50 task points per minute or partial minute early or late. The yellow warning flag will be raised five or more minutes before the end of the launch period (for launches from a CLA)

9.10 OBSTRUCTION

Once his balloon is fully inflated a competitor may not unnecessarily remain in position where his balloon obstructs another.

9.11 ADEQUATE TIME

A competitor who has been given permission to begin hot inflation 20 or more minutes before the end of the announced launch period is deemed to have adequate time, even if the launch period is curtailed for any reason.

9.12 EXTENSION OF TIME

A competitor may request an extension of time from the Launch Director. The Launch Director may grant an extension if he is satisfied that the competitor was delayed by the action of officials or other competitors, or by causes outside his control (equipment malfunction excluded).

9.13 LAUNCHING ORDER

Balloons may be allotted an order of priority for inflation, which will be rotated from one task to the next. Competitors may commence hot inflation according to the flag signal is hoisted or when given individual permission by the Launch Director.

9.14 LAUNCH DIRECTORS

- 9.14.1 Launch directors are officials designated by the Director to regulate the operation of all balloons and vehicles in the launch area and to assist in launching of balloons from CLAs.
- 9.14.2 The Director can make the use of launch directors compulsory for all competitors or optional.

9.15 PROCEDURES WHEN LAUNCH DIRECTORS ARE COMPULSORY


- 9.15.1 When a competitor is completely ready for take-off, and has positive buoyancy, he should wave a white flag to indicate his readiness to the launch director. When the launch director has acknowledged this signal, the competitor should leave the flag displayed on the edge of the basket and await further instructions while maintaining his readiness to take off. The launch director will, as far as possible, launch balloons in the order of signaling their readiness. Competitors should equip themselves with a suitable white flag about 50 cm square (handkerchief) for this purpose.
- 9.15.2 To avoid congestion, extension of time will not be granted when competitors wave their white flag within the last ten minutes of the launch period.
- 9.15.3 The launch director will give each competitor permission to take-off according to the signals as published. The competitor may then take-off at will, subject to any instructions from the launch director at the time.



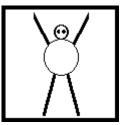
I acknowledge your white flag.



Stay on ground; follow instruction of my right hand.



I'm going to clear you for take-off.



Clear for take-off



Cancel all previous instructions. Wait.

- 9.15.4 This permission does not relieve the competitor of complete responsibility for his take-off, including adequate lift to clear obstacles and other balloons, and to continue safely in flight. A competitor taking off without permission, whether due to loss of control or any other reason, may be penalized up to 500 competition points
- 9.15.5 If the balloon does not take off within 30 seconds, permission to take off may be cancelled by the launch director.

9.16 PROCEDURES WHEN LAUNCH DIRECTORS ARE OPTIONAL

When a competitor is completely ready for take-off, he should have an experienced crew member advise him when the airspace above and upwind is clear for launch. Alternatively, he may ask an available launch director or official to clear him for launch.

9.17 LOSS OF CONTROL

A competitor losing control of his balloon shall deflate immediately or take other appropriate action.

9.18 TAKE-OFF (T/O)

The point and/or time at which an aerostat first becomes airborne.

An aerostat is airborne when its envelope, gondola, crew and all substantial parts of its equipment and payload have no contact with the ground or water surface or anything attached or resting on the ground or water.

9.19 VALID TAKE-OFF

A balloon is considered to have taken off and to be flying the task(s) if a mark has been achieved or if the balloon passes over the boundary of any launch area.

9.20 ABORTED TAKE-OFF

- 9.20.1 A competitor may abort his take-off for safety reasons but must avoid the obstruction of other balloons. He may attempt further take-off(s) inside the launch period.
- 9.20.2 At a Common Launch Area he must inflate in his originally allocated space, except by permission of the Launch Director, and must again obtain permission to take-off.

9.21 CLEARING LAUNCH AREA

Within three minutes of his basket first leaving the ground, a competitor shall have passed over the boundary of the launch area or shall have climbed to 500 feet AGL, regardless of the end of the launch period. He shall not reenter the launch area below 500 ft. AGL before the end of the launch period or until after all balloons have taken off, whichever is earlier.

CHAPTER 10 - FLIGHT RULES

10.1 BALLOON COLLISION

- 10. 1.1 When two balloons are converging in flight, both competitors are responsible to avoid collision. The competitor of the higher balloon shall give way and shall climb if necessary.
- 10. 1.2 Competitors shall not initiate or maintain a vertical speed exceeding 1.5 m/s (300 ft./min) unless they are certain that no balloon is in their flight path.
- 10. 1.3 Competitors causing a collision, in the air or on the ground, will be penalized by up to 1000 competition points.

A repeated offense will be penalized at least 1000 competition points and the competitor may be grounded for the next flight(s).

10. 1.4 Envelope to envelope contact in approximate level flight will generally not be penalized.

10. 2 DANGEROUS FLYING

- **10.2.1** Dangerous flying (e.g. any flying creating an unnecessary risk to other balloons or people on the ground), not necessarily causing a collision, will be penalized up to disqualification from the event.
- **10.2.1** Exceeding the vertical speed limits as defined in Section II will be penalized in accordance with parameters published and may additionally be penalized under 10.2.1.

10. 3 CLEARING GOAL/TARGET AREA

A competitor who has dropped his marker shall clear the vicinity of the goal/target as quickly as reasonably possible.

10.4 DROPPING OBJECTS

No objects may be dropped from the balloon except for official markers, or small pieces of paper or similar lightweight materials for navigational purposes.

10.5 BEHAVIOR

Competitors are required to fly with proper consideration for persons and livestock on the ground and to follow good landowner relations etiquette and the code of conduct. Inconsiderate behavior by competitors or crew members, or endangering the public during flight, may be penalized up to 1000 competition points. Repeated violations may result in disqualification from the event.

10. 6 LIVESTOCK AND CROP (II. 7)

Balloons must not fly closer than defined in Section II from livestock or buildings containing livestock, and competitors and crews must not damage crops unless given permission by the landowner or person responsible for the crop. Penalty up to 1000 competition points.

10.7 LANDOWNER

In these rules, the term "Landowner" means the person who is responsible for any crop or livestock on the land, not necessarily the legal owner of the land itself.

10.8 COLLISION

A competitor whose balloon is in collision with power or telephone lines or their supports at any time between inflation and completion of final landing will be penalized up to 500 competition points. Collisions may additionally be penalized under the rule for dangerous flying.

10. 9 PERSONS ON BOARD (Section II.16)

- 10. 9.1 Competitors may carry other crew during a flight, and they may perform any duties he wishes to assign to them, except to act as pilot-in-command and as specified in Section II.16.
- 10. 9.2 The total number of persons on board (including competitor) shall not exceed that noted in II.16.
- 10. 9.3 The Event is operating under a standard FAA Waiver and flight crew are required to sign 'designated flight crew' forms.
- 10. 9.4 Competitors may be required to perform a flight "solo" as specified in the Task Data. Penalty: the competitor will not receive a result.

10.10 GROUND CREW

- 10.10.1 Crew are those persons associated with the launch and retrieval of the balloon and those providing the pilot with information about the tasks such as weather, position of other balloons during the competition.
- 10.10.2 Each competitor will ensure that he has sufficient crew to operate his balloon and retrieve vehicle. He will ensure that all those involved with his balloon are adequately briefed on safety.

10.11 DRIVING (II. 8)

Vehicles must be driven safely during the retrieve and comply with local driving laws. Penalty up to 500 competition points.

10.12 DISEMBARKATION

No person may enter or leave the basket between take-off and completion of the final task of that flight.

10.13 ASSISTANCE

The use of handling lines or any handling assistance from persons on the ground is forbidden during flight.

10.14 AIR LAW (II. 9)

Infringements of air law impacting the safety of the competitor, other competitors or the general public may be penalized up to 1000 points or may result in disqualification from the flight or event at the discretion of the Director.

10.15 RECALL PROCEDURE (II.10)

The organizer's recall procedure is defined in Section II.10.

CHAPTER 11 - LANDINGS

11.1 LANDINGS

A competitor may land at will when he has completed all tasks during flight.

11. 2 LANDING AT WILL

- 11. 2.1 When a competitor makes a landing at will, the landing point is the final resting place of the basket after landing.
- 11. 2.2 All pilots must have landed by sunset as published or announced at the task briefing. Penalty for infringement of this rule is 100 task points per minute or part thereof.
- 11. 2.3 Unless otherwise stated in the Task Data, a landing at will is not permitted within a MMA where a target is displayed, or if no MMA is set, within 200 meters of any goal/target set by the Director or selected by the competitor or any physical mark of the competitor or any physical mark of the competitor (for penalty see distance infringements).

11.3 CONTEST LANDING

- 11. 3.1 The scoring position for a contest landing is the final resting place of the basket. Published scoring periods and search periods apply.
- 11. 3.2 No handling assistance may be received from anyone on the ground and no one of the flight crew may leave the basket before the basket has reached its final resting place.
- 11. 3.3 Any retained marker must be handed over to an official at the earliest opportunity.
- 11. 3.4 Unless otherwise stated in the Task Data, a contest landing is not permitted within 200 meters of any goal/target set by the Director or selected by the competitor or within an MMA (Rule 13.3.4 distance infringements)

11.4 GROUND CONTACT 1

After passing over the boundary of any launch area, no part of the balloon or anything attached to it may make solid contact with the ground or water surface or anything resting on or attached to the ground, until the last task has been completed. Penalty for each contact is 200 task points.

- Note 1: A contact is solid if it is prolonged or results in a change of motion of the basket or the envelope.
- Note 2: Incidental contact with grass or leaves will not be penalized

11.5 GROUND CONTACT 2

No part of the balloon or anything attached to it may contact the ground or water surface or anything resting on or attached to the ground (marker excepted) within the Marker Measuring Area or within 200 meters of any goal/target set by the Director or selected by a competitor. Penalty for each contact is 100 task points if light and 500 task points if solid. The penalty is applied to the task of the goal/target involved. A contact is solid if it is prolonged or

results in a change of motion of the basket or the envelope.

- Note 1: A contact is solid if prolonged or results in a change of motion of the basket or the envelope.
- Note 2: Incidental contact with grass or leaves will not be penalized.
- Note 3: Competitors will not be penalized under both rules for any single contact. If a landing occurs within an MMA, the competitor will be penalized under Rule 13.3.4 distance infringements.

11. 6 PERMISSION TO RETRIEVE

Competitors must ensure that permission has been obtained from the landowner or occupier before driving onto any land that is enclosed or cultivated or apparently private or used for agricultural purpose. Penalty is up to 250 task points.

CHAPTER 12 - GOAL, TARGET, MARKER, TRACK POINT

12. 1 GOAL (II.11)

- 12. 1.1 A place defined by grid reference on the competition map, set by the Director or chosen by the competitor.
- 12. 1.2 A competitor arriving at an expected goal that was rebuilt or moved should aim for the closest replaced goal within 100 meters. If the goal has ceased to exist and no similar goal is seen within 100 meters, the competitor should aim for the coordinates. These coordinates will also be taken to calculate/measure any other related tasks of that flight.
- 12. 1.3 The Director may provide a list with predetermined goals. The goals are numbered followed by the map coordinates.

12. 2 GOAL SELECTED BY A COMPETITOR (II.12)

- 12. 2.1 Unless otherwise restricted in the TDS or Section II, any point on the competition map may be used for a competitor selected goal. According to the Task Data, competitors may be required to choose one or more goals from the list of predetermined goals or as listed in the TDS.
- 12. 2.2 Measurements will be made from the properly formatted goal declaration to the competitor's mark or closest track point as recorded in the official logger. (see Section II.11).

12. 3 DECLARATIONS BY COMPETITORS (II.12)

- 12. 3.1 A competitor shall identify his goal by map coordinates. For goal declaration of pre-defined goals, the goal number may be used.
- 12. 3.2 A goal declaration violating the restrictions of Section II or the TDS will be considered invalid and the competitor will not achieve a result. In case the competitor is allowed to declare more than one goal in a task and one or more goals are invalid, the competitor will be scored to the nearest valid goal if any.
- 12. 3.3 In tasks where a competitor is required to declare his goal(s) or other declarations according to the TDS, he shall do so in writing and his declaration shall be deposited before declaration time at the place of the declaration box specified in the briefing data, clearly identified with his name and/or competition number. If more goals or declarations are made than permitted, the competitor will be scored to the least advantageous goal.

A competitor who wishes to revise his declaration may deposit a further declaration, within the declaration time, if it is clearly marked to distinguish it from any previous declaration(s).

The timekeeper/official will close the declaration box precisely at the declaration time, and will accept late goal declarations, writing the time in minutes and seconds on each.

- 12. 3.4 Penalty for late declarations that must be made a specified time before take-off is 50 task points per minute or part minute late. If the competitor fails to declare before take-off, he will not achieve a result.
- 12. 3.5 If a declaration may be made in flight before a defined time, point or boundary and the competitor fails to do so, he will not achieve a result.
- 12.3.6 Goals not meeting distance limitations will be scored according to the rule on distance infringements. Declarations not meeting boundaries or absolute altitude limits will be invalid.
- 12.3.7 All declarations made before take-off will be assumed at take-off in time, position and altitude for any limit verifications.

12. 4 (NOT USED)

12. 5 TARGET

A prominent cross intended to be displayed within 100 meters of a goal or at a specified coordinate. Where a target is displayed, any measurements are made from the target, not from the goal. A competitor reaching a goal where an expected target is not displayed should aim for the goal coordinate.

12.6 MARKER

Markers (as specified in the COH) supplied by the organizer will be used for scoring purposes to create a physical mark. Competitors are responsible for collecting the necessary marker(s) before the task. The marker must not be modified in any way. Penalty for modified or unauthorized markers is up to 250 task points.

12. 7 (NOT USED)

12. 8 MARKER RELEASE

The marker may be thrown by hand unless a Gravity Marker Drop is specified on the TDS.

12. 9 GRAVITY MARKER DROP (GMD)

12. 9.1 In a GMD, no horizontal motion shall be applied to the marker in relation to the basket and gravity shall be the only means for the marker to drop. The person releasing the marker must hold the unrolled marker by the tail. The person's hand holding the tail of the marker shall not be outside the basket.

Penalty for violating this rule, unless otherwise stated on the TDS:

- Minor infringements with no competitive advantage: 50 task points
- Infringements with competitive advantage: 50 meters will be added to the competitor's result in the least advantageous direction.
- 12. 9.2 Unless otherwise stated on the TDS, a marker thrown into a MMA or scoring area under limited scoring will be regarded as a valid result and the penalty will be applied.

12.10 FREE MARKER DROP (FMD)

The marker must be completely unrolled prior to coming to rest on the ground. No mechanism may be used to propel the marker. The person releasing the marker must stand on the floor of the basket. Penalty for minor infringement with no competitive advantage: 50 task points; otherwise 250 task points for a competitive advantage.

12.11 MARK (12.20 and 12.21)

- 12.11.1 A physical mark is the point on the ground vertically below the weighted part of the official marker where it comes to rest after falling from the balloon. If the marker has been moved after landing and there is indisputable evidence available showing its original position, measurements will be based on the evidence. If the marker is displaced after coming to rest or disappears subsequently from view (e.g. beneath water level), the earliest position an official or observer has seen the marker in ground contact, or having come to rest, will be taken with the accuracy available. Same applies if the marker is carried on top of another balloon, automobile, train, etc.
- 12.11.2 An electronic mark is a track point identified for scoring purposes. The technical details and procedures are defined in Section II. If the scoring criteria defined in the TDS are not met, the competitor will not achieve a result in the relevant task.

12.12 (NOT USED)

12.13 INTERFERENCE WITH MARKER

No person other than an official may touch or interfere with a marker on the ground. Any marker moved must be replaced to its original position based on the best evidence available.

12.14 SEARCH PERIOD

- 12.14.1 Competitors have a specified period from the actual start of the launch period in which to find their marker(s).
- 1.14.2.1 The choice between searching for the marker and first recovering the competitor rests with the competitor or his crew.

12.15 LOST MARKERS

12.15.1 A marker, dropped within the Marker Measuring Area, is considered lost if it is not found and in possession of Officials within the time limit specified. Competitors may inquire with the measuring officials at a target or goal if they have doubt that their marker will be found. Competitors will not be allowed to search for markers in the

MMA without the presence of an official. If a marker dropped, or allegedly dropped, in the MMA is considered lost the competitor will be scored by track point as if the competitor had missed the MMA.

- 12.15.2 If the marker has earlier been seen by an official on the ground and is estimated within the Marker Measuring Area, the official's evidence, together with the logger's data, will be used to determine the competitor's result based on the least advantageous interpretation of evidence available.
- 12.15.3 Competitors are required to pay for any marker damaged, not reusable, lost or not brought back in time. Charges for lost or damaged markers are stipulated in Section II. Competitors are responsible for returning markers dropped outside the MMA.

12.16 (NOT USED)

12.17 SCORING PERIOD (SCP)

- 12.17.1 When defined by the Director in the task briefing, the scoring period is the time limits, within which a goal/target or scoring area is valid.
- 12.17.2 A competitor will only score if his marker, or any subsequent marker, is found or seen falling to the ground (except as noted in Rule 15.9) by officials or he has landed, within the set time limit (except as noted in Rule 15.9). Otherwise, he will be scored by track point.
- 12.17.3 A competitor who does not achieve a scoring position within the scoring period (if set) or within the search period (if no scoring period is set) will not achieve a result.
- 12.17.4 Under all circumstances scoring within the last fifteen (15) minutes prior to official sunset is prohibited.

12.18 SCORING AREA (SCA)

- 12.18.1 An area or areas, defined by the Director in the Task Data within which a valid mark or track point can be achieved. Unless otherwise stated in the Task Data, the boundary will be the inner hard-surface or gravel edge of a road, the inner bank of a river, or other defined marked area. Any part of the weighted bag that is on the inner edge will be considered valid.
- 12.18.2 A competitor who does not achieve a scoring position inside the scoring area(s) will not achieve a result.

12.19 SCORING AIR SPACE

An air space or spaces defined by the Director in the Task Data within which a valid track point can be achieved. Unless otherwise stated in the Task Data, the boundary will be defined by coordinate lines. The altitude limits are defined by altitude as recorded by the logger and under Rule II.22. Any recorded track point exactly on the line or altitude limit will be considered valid.

12.20 MARKER MEASURING AREA (MMA)

- 12.20.1 The MMA is an area defined by a radius around a goal/target or an otherwise clearly defined area within which results will be achieved by markers.
- 12.20.2 The MMA will be provided for each task in which markers are used.
- 12.20.3 Competitors not achieving a physical mark within the MMA will be scored by track point.

12.21 VALID MARK

- 12.21.1 A physical mark is considered valid if it is within the MMA or scoring area and within the scoring period if set.
- 12.21.2 An electronic mark is considered valid if the recorded track point meets all scoring criteria defined in the TDS.
- 12.21.3 A valid physical mark shall have precedence over any track point or electronic mark.
- 12.21.4 Measurements will be made to the closest point of the weighted bag portion of the marker.

12.22 TRACK POINT

- 12.22.1 A track point is defined by recorded date / time, coordinates, and altitude of a point of the track of a GPS-logger.
- 12.22.2 When goals or targets are used, results based on track points will be the 2D or 3D-distance from the goal/target to the track or electronic mark. Shortest distance is best.
- 12.22.3 A competitor's result based on a track point cannot be better than the worst possible result in the MMA.

12.22.4 In tasks without goals or targets, the horizontal distance (2D-distance) between points will be used to calculate results.

12.23 VALID TRACK POINT

A valid track point is a track point meeting all scoring criteria set in the Task Data such as scoring area, and/or scoring airspace, and/or scoring period.

12.24 TARGET OFFICIALS

Target Officials are assigned to establish the competitor's results and possible rule violations. In general, in all tasks having set goals or targets, the Target Officials will measure the results by tape or surveyor equipment within the Marker Measuring Area (MMA) or Scoring Area.

CHAPTER 13 - PENALTIES

13. 1 SERIOUS INFRINGEMENTS, UNSPORTING BEHAVIOR

- 13. 1.1 Serious infringements include dangerous or hazardous actions or repetitions of lesser infringements and will be penalized according to the appropriate rule.
- 13. 1.2 Dishonesty or unsporting behavior, including deliberate attempts to deceive or mislead officials, willful interference with other competitors, falsification of documents, use of forbidden equipment or prohibited drugs, or repeated serious infringements of rules should, as a guide, result in disqualification from the event.

13. 2 UNSPECIFIED PENALTIES

- 13. 2.1 A competitor infringing any rule for which a penalty is not specified in the rules may have a penalty (distance, angle, or time) applied to his result or a deduction of points.
- 13. 2.2 Where safety is not an issue, and no competitive advantage has been gained, he will normally receive a warning in the first instance.
- 13. 2.3 A competitor may not be penalized for infringing a rule for which the penalty is not specified, if he has already been penalized under the same rule in a previous task but has not been informed of the fact before the beginning of the task in question, except for follow-on tasks in the same flight.

13. 3 DISTANCE INFRINGEMENTS (also see II.12)

- 13. 3.1 Where the individual launch point, a goal selected by a competitor, a mark, or a final landing infringes a distance or altitude limit at any time, the competitor will be penalized.
- 13. 3.2 If a launch point infringes a natural set boundary, the infringement is the distance to the closest correct point.
- 13. 3.3 Competitors landing in an MMA will not achieve a result in the related task. If no MMA is set, landing within 200 meters of goals/targets or any physical mark of the competitor will be penalized up to 200 task points.
- 13. 3.4 Where the penalty relates to landing too close to a goal/target or mark, the competitor will only receive a penalty for the greater infringement.
- 13. 3.5 The penalty will be waived if the competitor can show that he was unable to comply because of safety reasons, or because of light winds (unable to clear area within 10 minutes).
- 13. 3.6 For competitors taking off too close to a goal or target, declaring a goal outside the limits specified in the TDS or otherwise abusing the set distance or altitude limits of a task, the penalty will be 2 task points per 0.1% infringement. Above 25% infringement the competitor will be scored in group B.
 - For Elbow, Angle and Land Run Tasks, the percent infringements will be the sum of the percent infringements of each 'leg', unless otherwise defined in the TDS.A competitor penalized under this rule cannot achieve a score less than Group B because of the distance infringement penalty.

13.4 PENALTY POINTS

- 13.4.1 There are two kinds of point penalties: task points and competition points.
- 13.4.2 Task point penalties are subtracted from a competitor's task score, which cannot be reduced below zero (0). Competition point penalties are also subtracted from a competitor's task score and may result in a negative score, which will be set against his total score in the Event.

13. 5 PROOF OF RULES VIOLATION

The production and demonstration of evidence for any alleged infringement by a competitor always rests entirely with the event officials. Rules shall not be written to oblige the competitor to prove his compliance with the rules or his innocence in case of alleged infringement.

13.6 **FARs**

It is the responsibility of competitors to follow the requirements of the Federal Aviation Regulations and any waiver for the event. In all cases involving violation of air traffic rules and air safety noted by the assigned FAA monitor, the Director or his delegated official will act in concert with the FAA Monitor.

CHAPTER 14 - SCORING

RESULT 14. 1

A competitor's result is the achieved outcome in a task including result penalties. Results should be expressed in meters, square kilometers, feet, minutes, with an accuracy of two decimal places. Degrees will be measured to an accuracy of one or two decimal places depending on the distance defined in the TDS. See COH 6.9.2 for guidance.

14. 2 **SCORE**

A competitor's score in the Event is the total of all the points achieved in a task when applying the appropriate formulas. Task or competition penalties may be applied according to the rules.

14.3 **PUBLICATION OF SCORES**

- 14. 3.1 The scores of each task shall be published with the minimum of delay on the Official Notice Board.
- 14. 3.2 Task score sheets shall include:
 - a) Event name, task date and time, task sequence number, task name and rules reference.
 - b) For each competitor, his: rank, competition number and name, result, score, and, if applicable, penalties followed by the kind of penalty, a rule reference, and a brief description.
 - The fixed data used in the Scoring Formulas (P, A, M, RM, W, and SM) and the checksum
 - d) Publication date and time and version number
 - e) If more than one score sheet version is published for a task, the changes from the previous issue shall be marked and the different versions shall be numbered in sequence.
- 14. 3.3 Task score sheets will have the following status:

PROVISIONAL RESULTS Provisional result scores are published for information only and have no validity for timing purposes. They serve the purposes of allowing competitors check their pending result before penalty or result mistakes (if any) are placed into the scoring software for assignment of points

OFFICIAL **FINAL**

Time periods for complaints/protests start from the publication of official scores. Official scores automatically become final after all relevant time periods have expired. The Jury may require a correction of the results and/or penalties prior to approving and signing the final scores.

- 14. 3.4 Total score sheets shall include:
 - a) Event name
 - b) For each competitor, his: rank, competition number and name, total score and task scores
 - c) Task checksums
- 14. 3.5 Total scores are for information only and will not carry a signature.

RANKING ORDER

- 14. 4.1 Competitors will be ranked in order of performance according to the rules for each task, after adjustment for any penalties. Competitors will be ranked in the following groups for each task:
 - **GROUP A** Competitors whose results have been measured or have been assessed under the rule for lost markers.
 - **GROUP B** Competitors flying the task, but not achieving a result. They will be scored equally using Formula Three, or share equally the remaining points using Formula Two, whichever is the higher.
 - **GROUP C** Competitors not making a valid launch or disgualified in the event, all scoring zero points.

14. 4.2 After calculating the points score with the applicable formula, any penalty points will be subtracted to obtain the competitors final task score. The competitor's final task scores will be ranked again before being published.

14. 5 POINTS FORMULA - PROPORTIONAL SCORING

- 14.5.1 Each competitor will be awarded a number of points according to his performance. The formula to be used will depend on the competitor's place in the ranking order for the task.
- 14.5.2 The best result can be awarded up to 1000 points before deduction of any penalty points.
- 14.5.3 The superior half of the results will receive a score between 1000 and approximately 500 points, in proportion to their performance using Formula One.
- 14.5.4 The inferior half of the results will receive a score between approximately 500 points and 0 points according to their relative position in the ranking order using Formula Two.
- 14.5.5 FORMULA ONE: (superior half of performances):

FORMULA TWO: (inferior half of performances):

FORMULA THREE: (competitors in Group B):

$$1000 \times [(P + 1 - A)/P] - 200$$

P = number of competitors entered in the competition.

M = P/2 (rounded to the next higher number) (Median Rank)

R = competitor's result (meters, etc.) if in the superior half.

RM = result achieved by the median ranking competitor.

L = competitor's ranking position if in the inferior portion.

W = the winning result of the task.

A = number of competitors in Group A

SM = rounded points score of the median ranking competitor, calculated under formula two.

14.5.6 If fewer than half of the competitors achieve a result in the task, the following changes in definition will apply:

RM = lowest ranking result in Group A.

SM = rounded score of the lowest ranking competitor in Group A, calculated under Formula Two.

M = lowest ranking competitor in Group A.

- 14.5.7 In tasks where no competitor achieves a result, all competitors in Group B will receive a score of 500 points before any penalty points.
- 14.5.8 Points scores will be rounded to the nearest whole number.
- 14.6 POINTS FORMULA POSITIONAL SCORING (Used for National Eligibility List System)

See Section II of HACD Competition Regulations, Policies and Procedures for definition of Competitive Field.

- 14.6.1 Positional scoring is the formula used for all individual tasks used in the BFA National Eligibility List. All tasks entered into the Eligibility List whether originally scored under Proportional Scoring or Positional Scoring are converted to Positional Scoring for entry into the National Eligibility List.
- 14.6.2 Scores of competing pilots entered in each Sanctioned Task shall be computed by the following formula:

SCORE =
$$\frac{(P - N + 0.5)}{P} \times 1000$$

P = number of competitors entered in the competition *Competitive Field*.

N = numerical position of competitor among the *Competitive Field* when competitors are numbered in sequence according to their standing in the task results. Scores will be rounded to the nearest whole number. In the event of a tie in a task, tied competitors shall each be awarded the average score of the tied places.

14.7 PRECISION

- 14. 7.1 Results will be established with the highest precision available.
- 14. 7.2 The following standards will be used:

Result Method	Precision	Example (m)
Tape / surveying	Centimeters	1.23 m
Map coordinate	Decameters	1250.00 m
Track point - GPS	Meters	1231.00 m

Any combination of result methods will revert to the lowest precision method used.

If positions can be determined relative to a common coordinate with a more accurate method, the precision of that method will be used.

Interpolation between track points may be used to establish the scoring position.

- 14. 7.3 Results are considered tied when the outcome is the same after applying the above-mentioned principles. Competitors whose results are tied will share equally between them the points, which they would have received had they not been so tied.
- 14. 7.4 The altitude used in the Event is specified in Section II.22.

14. 8 MEASURING (for events without logger scoring)

- 14. 8.1 Measurements by the measuring officials take precedence.
- 14. 8.2 Within 200 meters, tape/surveying, should be used. If there is reason to believe that a GPS measurement may be more accurate or safer for officials/crew than the tape/surveying, a GPS measurement shall be recorded.
- 14. 8.3 All marks outside 200 meters shall be recorded by GPS. In case of a goal selected by the competitor, the coordinates of the goal shall also be recorded by GPS.

14.9 TOTAL SCORES

- 14.9.1 The Total Score is the addition of the individual task scores.
- 14.9.2 Where two competitors have equal total scores in an Event, the competitor with the smaller difference between their best and worst scores will be ranked higher.

CHAPTER 15 - TASKS

15. 1 PILOT DECLARED GOAL (PDG)

- 15. 1.1 Competitors will attempt to achieve a mark or valid track point close to a goal selected and declared by him.
- 15. 1.2 Task Data:
 - a) Method of declaration (also see Section II.12 and 12.3)
 - b) Number of goals permitted
 - c) Goals available for declaration
 - d) Minimum and maximum distances of goal(s) from CLP or ILP as per TDS
 - e) Minimum distance of goal(s) from any subsequent goals or targets, if applicable
- 15. 1.3 The result is the distance from the mark or closest valid track point to the nearest valid declared goal. Smallest result is best.

15. 2 JUDGE DECLARED GOAL (JDG)

- 15. 2.1 Competitors will attempt to achieve a mark or valid track point close to a set goal.
- 15. 2.2 Task Data:
 - a) Position of set goal/target
- 15. 2.3 Result is distance from the mark or closest valid track point to the target, if displayed, or goal. Smallest result is best.

15. 3 HESITATION WALTZ (HWZ)

- 15. 3.1 Competitors will attempt to achieve a mark or valid track point close to one of several set goals.
- 15. 3.2 Task Data:
 - a) Position of various set goals/targets
- 15. 3.3 The result is distance from the mark or closest valid track point to the nearest target, if displayed, or goal. Smallest result is best.

15. 4 FLY IN (FIN)

- 15. 4.1 Competitors find their own launch areas and attempt to achieve a mark or valid track point close to a set goal or target.
- 15. 4.2 Task Data:
 - a) Position of set goal/target
- 15. 4.3 The result is the distance from the mark or closest valid track point to the target, if displayed, or goal. Smallest result is best.
- 15. 4.4 Only one scoring attempt (marker drop) may be made.

15. 5 FLY ON (FON)

- 15. 5.1 Competitors will attempt to achieve a mark or valid track point close to a goal selected and declared by them before take-off or during flight.
- 15. 5.2 Task Data:
 - a) Method of declaration (also see Section II.12 and 12.3)
 - b) Number of goals permitted
 - c) Goals available for declaration
 - d) Declaration point requirement
 - e) Minimum and maximum distance between declaration point and declared goal(s)
 - Minimum and maximum distances of declared goal(s) from any other targets noted on TDS.
- 15. 5.3 The result is the distance from the mark or closest valid track point to the nearest valid declared goal. Smallest result is best.
- 15.5.4 Rules governing the declaration methods are in Section II.12 and shall be detailed on the TDS.

15. 6 HARE AND HOUNDS (HNH)

- 15. 6.1 Competitors will follow a hare balloon and attempt to achieve a mark or valid track point close to a target displayed by the hare no more than two meters upwind of the basket after landing.
- 15. 6.2 Task Data:
 - a) Description of hare balloon(s)
 - b) Intended flight duration of hare balloon(s)
- 15. 6.3 The result is the distance from the mark or closest valid track point to the target. Smallest result is best.
- 15. 6.4 Variation from intended flight duration of the hare shall not be grounds for complaint.
- 15. 6.5 The hare may deflate after landing and may be removed from the field.
- 15. 6.6 The hare balloon may display a banner hanging below his basket. No competitor shall display any banner hanging below the basket during this task.

15. 7 WATERSHIP DOWN (WSD)

- 15. 7.1 Competitors will fly to the launch point of a hare balloon, follow the hare, and attempt to achieve a mark or valid track point close to a target displayed by the hare no more than two meters upwind of the basket after landing.
- 15. 7.2 Task Data:

- a) Description of hare balloon
- b) Location of the launch point of the hare balloon
- c) Set take-off time of the hare balloon
- d) Intended flight duration of the hare balloon
- 15. 7.3 The result is the distance from the mark or closest valid track point to the target. Smallest result is best.
- 15. 7.4 If the hare balloon does not take off within five minutes after the set time then this task is considered cancelled.
- 15. 7.5 Variation from the intended flight duration of the hare shall not be grounds for complaint.
- 15. 7.6 The hare may deflate after landing and may be removed from the field.
- 15. 7.7 The hare may display a banner hanging below his basket. No competitor shall display any banner hanging below the basket during this task.

15. 8 GORDON BENNETT MEMORIAL (GBM)

- 15. 8.1 Competitors will attempt to achieve a mark or closest valid track point within a scoring area(s) close to a set goal.
- 15. 8.2 Task Data:
 - a) Position of goal/target
 - b) Description of scoring area(s)
- 15. 8.3 The result is the distance from the mark or closest valid track point to the target, if displayed, or goal. Smallest result is best.

15. 9 CALCULATED RATE OF APPROACH TASK (CRT)

- 15. 9.1 Competitors will attempt to achieve a mark within a valid scoring area close to a set goal. The scoring area(s) will have unique times of validity.
- 15. 9.2 Task Data:
 - a) Position of goal/target
 - b) Description of scoring area(s) and their validity times
- 15. 9.3 The result is the distance from the mark to the target. Smallest result is best.
- 15. 9.4 A competitor who does not achieve a mark (marker on the ground) inside a scoring area during the time of validity will not achieve a result.

15.10 RACE TO AN AREA (RTA)

- 15.10.1 Competitors will attempt to achieve a mark or valid track point, as specified in the Task Data in the shortest time within a scoring area(s) or airspace(s).
- 15.10.2 Task Data:
 - a) Arrangements for timing
 - b) Description of Scoring Area(s)
- 15.10.3 The result is the elapsed time from the initial timing point to the mark-or first valid track point. Shortest time is best.
- 15.10.4 Timing ends at the moment the marker is released, falling, or on the ground as seen by the officials, the electronic mark is dropped (Flytec loggers only) or at the moment of the first valid track point in the scoring area if track points only were set.

15.11 ELBOW (ELB)

- 15.11.1 Competitors will attempt to achieve the greatest change of direction in flight.
- 15.11.2 Task Data: (If no markers are used)
 - a) Description of point "A"
 - b) Description of point "B"
 - c) Description of point "C"
- 15.11.3 The result is 180 degrees minus the angle ABC. Greatest result is best.

15.12 LAND RUN (LRN)

15.12.1 Competitors will attempt to achieve the greatest area of a triangle ABC.

15.12.2 Task Data:

- a) Location of point "A"
- b) Method of determining point "B"
- c) Method of determining point "C"
- d) Description of scoring area(s)
- 15.12.3 The result is the area of triangle ABC. Greatest result is best.

15.13 MINIMUM DISTANCE (MDT)

15.13.1 Competitors will attempt to achieve a mark or valid track point close to the common reference point, after flying a minimum set time or distance.

15.13.2 Task Data:

- a) Arrangements of timing
- b) Minimum set time or distance
- c) Reference point
- 15.13.3 The result is the distance from the mark or closest valid track point to the common reference point. Smallest 2D result is best.
- 15.13.4 The scoring position is the mark or best track point after the minimum time or distance has elapsed. Otherwise the scoring position will be the landing position, provided that the balloon has been seen by an official to be still airborne after the minimum time

15.14 SHORTEST FLIGHT (SFL)

15.14.1 Competitors will attempt to achieve a mark or valid track point within a set scoring area(s) close to the common reference point.

15.14.2 Task Data:

- a) Description of scoring area(s)
- b) Reference point
- 15.14.3 The result is the distance from the mark or best valid track point to the common reference point. Smallest 2D result is best.

15.15 MINIMUM DISTANCE DOUBLE DROP (MDD)

15.15.1 Competitors will attempt to achieve two marks or valid track points close together in different scoring areas.

15.15.2 Task Data:

- a) Description of the scoring areas
- 15.15.3 The result is the distance between the marks or track points. Smallest 2D result is best.
- 15.15.4 Competitors will not achieve a result, unless they have valid track points or marks in different scoring areas as per the TDS.

15.16 MAXIMUM DISTANCE TIME (XDT)

15.16.1 Competitors will attempt to achieve a mark or valid track point far away from the common reference point, within a maximum set time.

15.16.2 Task Data:

- a) Maximum set time
- b) Arrangements for timing
- c) Reference point
- 15.16.3 The result is the distance from the mark or furthest valid track point to the common reference point. Greatest 2D result is best.

15.17 MAXIMUM DISTANCE (XDI)

- 15.17.1 Competitors will attempt to achieve a mark or valid track point within a set scoring area(s) far away from the common reference point.
- 15.17.2 Task Data:
 - a) Description of scoring area(s)
 - b) Reference point
- 15.17.3 The result is the distance from the mark or valid track point to the common reference point. Greatest 2D distance is best.

15.18 MAXIMUM DISTANCE DOUBLE DROP (XDD)

- 15.18.1 Competitors will attempt to achieve two marks or valid track points far apart in the scoring area(s).
- 15.18.2 Task Data:
- a) Description of Scoring Area(s)
- 15.18.3 The result is the distance between the marks or farthest valid track points. Greatest 2D result is best.

15.19 ANGLE TASK (ANG)

- 15.19.1 Competitors will attempt to achieve the greatest change of direction from a set direction. The change of direction is the angle between the set direction and line "A-B".
- 15.19.2 Task Data:
 - a) Description of points "A" and "B"
 - b) Set direction (degrees)
 - c) Minimum and maximum distances from "A" to "B"
- 15.19.3 The result is the angle between the set direction and the line "A-B". Greatest result is best.

15.20 3-D SHAPE TASK (3DT) (for events with logger scoring)

- 15.20.1 Competitors will attempt to achieve the greatest distance within a set airspace.
- 15.20.2 Task Data:
 - a) Description of set airspace(s)
- 15.20.3 The result is the accumulated horizontal distance between valid track points in the set airspace(s). Greatest result is best.

15.21 LEAST TIME TASK (LTT) (for events with logger scoring)

- 15.21.1 Competitors will attempt to fly across a given scoring area in the least amount of time.
- 15.21.2 Task Data:
 - a) Boundaries of scoring area
- 1521.3 Result is elapsed time to cross the scoring area, measured from initial point of entry to exit point of scoring area. Least time is best.

15.22 MOST TIME TASK (MTT) (for events with logger scoring)

- 15.22.1 Competitors will attempt to fly across a given scoring area in the most amount of time (slowest speed).
- 15.22.2 Task Data:
 - a) Boundaries of scoring area
- 15.22.3 Result is elapsed time to cross the scoring area, measured from initial point of entry to exit point of scoring area. Greatest amount of time is best.

APPENDICES

APPENDIX A - CODE OF CONDUCT

All **OFFICIALS**, **PILOTS/COMPETITORS AND CREWS** are required to comply with the Code of Conduct. In addition to the excerpts from the Competition Rules shown below, competitors and crews are expected to conduct themselves in a manner that promotes the sport of hot air ballooning while behaving in a sportsmanlike manner. All participants will treat fellow pilots, crews, officials, sponsors, etc. with respect at all times. Repeated violations may result in disqualification from the event.

2.12 CONDUCT

Competitors and their crew are required to behave in a sportsmanlike manner, follow the Code of Conduct, and comply with the directions of Event Officials. Inconsiderate behavior, profanity, or unsportsmanlike conduct will be penalized up to 1000 competition points and may lead to task disqualification or may be grounds for expulsion of a competitor.

10.5 BEHAVIOR

Competitors are required to fly with proper consideration for fellow competitors, persons and livestock on the ground and to follow good landowner relations etiquette and the code of conduct. Inconsiderate behavior by competitors or crew members, or endangering the public during flight, may be penalized up to 1000 competition points. All pilots and their crews will conduct themselves in such ways as their actions will be a credit to and in the best interests of hot air ballooning and the Event, its officials and staff, and its Event sponsors.

13. 1 SERIOUS INFRINGEMENTS, UNSPORTING BEHAVIOR

Cheating or unsporting behavior, including deliberate attempts to deceive or mislead officials, willful interference with other competitors, falsification of documents, use of forbidden equipment or prohibited drugs, or repeated serious infringements of rules will be penalized up to 1000 competition points and may be disqualified from the task or Event. Pilots/crews found to misappropriate propane during the event would be penalized and/or disqualified.

EVENT ETIQUETTE

Pilots and crew are expected to treat our event hosts, community, volunteers, hotel staff and anyone associated with the event in a professional and polite manner.

Pilots registering for and attending events are expected to be present for the General Briefing and attend all flight briefings. In circumstances requiring a participating pilot to miss a briefing or flight, the pilot is responsible to notify the organizer and Event Director of their situation. Violations of normally accepted conduct will result in a warning and possible expulsion from the Event.

Penalty for violation, regardless of NEL standing, may include DQ from State, Regional, National and International competition for the next year.

Pilots will be responsible for operating within both the letter and spirit of the Event Competition Rules.

APPENDIX B - LANDOWNER RELATIONS

All competitors and crews are reminded of the importance of Landowner Relations and that the countryside is the farmer's livelihood. It is important to remember that good rural relations are essential to our sport. Grass is a crop, cattle, pigs and horses are easily frightened and farmers depend on electric power for many purposes not the least of which is for their milking plant.

Please remember these guidelines when dealing with our landowners:

- 1. Always be COURTEOUS and respectful of the fact that you are trespassing unless invited onto the property.
- 2. Select a landing site that will cause the least possible inconvenience to the farmer. Select a field FREE OF CROPS and be particularly CAREFUL OF ANIMALS on the approach and on possible overshoot.
- 3. After landing, DISCOURAGE ONLOOKERS from coming onto the land unless the owner is there, and they have his permission.
- 4. ALWAYS obtain permission BEFORE you bring the retrieve vehicle into the field.
- 5. Ensure farm FENCES are NOT DAMAGED and gates are left as you find them.
- 6. DO NOT let anyone LITTER the property.
- 7. If damage is caused, or the farmer wishes to take further action, exchange names and addresses and report the facts to race officials upon your return.
- 8. Remember not to use the "ran out of fuel" excuse if you do damage. It is a violation of the FARs to run out of fuel.

APPENDIX C - PROPANE REFUELING

When refueling, please follow these guidelines:

- 1. Have your refueling adapters hooked up prior to entering the fueling area. After completing refueling, leave the area to complete the covering of your balloon and any other housekeeping that may be required.
- 2. No more than two from each balloon crew may be in the refueling station area. Persons involved in refueling must be experienced in refueling propane tanks.
- 3. Pilots are responsible for proper filling of tanks.
- 4. Disarm strikers and remove from basket.
- 5. Leave cell phones in the chase vehicle.
- 6. No nylon jackets in the refueling area.
- 7. Only tanks used in flight will be refueled.
- 8. Pilot lights in campers, chase commanders, etc., must be turned off.
- 9. All vehicles must be turned off.
- 10. No persons are permitted inside the balloon basket or vehicle passenger compartment during refueling.
- 11. No refueling of tanks in enclosed trailers or vans.
- 12. Absolutely no smoking in the area.

Emergency Procedures.

In the event of a fire during refueling. It is recommended to leave your keys in your vehicle prior to refueling -- in the ignition or on the dash.

Fire is not involving your balloon system:

- 1. Stop all refueling operations.
- 2. Shut all valves, including liquid and vapor.
- 3. Leave your equipment connected.
- 4. Confirm with propane operator the "Emergency Shut Off" on propane vehicle is activated.
- 5. Leave the refueling area and report to check-in location.
- 6. Do Not attempt to remove your vehicle from the refueling area.
- 7. Stand by for further instruction from Public Safety Officials.

Fire involving your balloon systems:

- 1. Shut all valves, including liquid and vapor, if conditions will allow.
- 2. Notify propane operator of fire.
- 3. Confirm with propane operator the "Emergency Shut Off" on propane vehicle is activated.
- 4. Report all injuries to Public Safety Officials if not injuries are not noticeable.

APPENDIX D – ALLOWABLE DAMAGE on Balloon Envelopes and Baskets

No load tape may be damaged

The following is provided only for general guidance to event officials to quickly evaluate the effect of envelope and/or basket damage during a balloon event. In all cases, the manufacturer's manuals for continued airworthiness for each particular aerostat MUST be consulted when evaluating any situation of 'allowable damage. Refer to Rule 3.5 for further guidance.

Manufacturer ADAMS	Allowable Damage Limitations No allowable damage is listed.
AEROSTAR	For fabric with less than 100 hours and less than 3 years old: • Above 1ST horizontal band below the equator: 1 inch. • Below 1ST horizontal band and above 6 feet above mouth: 2 inches. • Envelope within 6 feet of mouth: 18 inches
	For fabric with greater than 100 hours and greater than 3 years old: • Above 1ST horizontal band below the equator: 3/8 inch. • Below 1ST horizontal band and above 6 feet above mouth: 1 inch. • Envelope within 6 feet of mouth: 12 inches
	Envelope skirt or Dipper: no more than 10%.
AVIAN	½" long tear, hole or wear area from equator to top of envelope; 1-1/2" long tear, hole or wear area from 10 feet above mouth to equator;

12" long tear, hole or wear area from mouth to 10 feet up envelope

FIREFLY AND GALAXY

Fabric: holes, tears or areas of damaged fabric of 1 cm (3/8 inch) in maximum dimensions are acceptable above the equator and of 2.5 cm (1 inch) below the equator and a maximum of 30.5 cm (12 inches) in bottom panel no.1 if:

- 1. They are more than 30.5 cm (12 inches) apart and more than 30.5 cm (12 inches) away from a seam.
- 2. There are no more than four in any one panel.

Basket wicker: Holes up to 25cm (10 inches) may be considered acceptable providing the damage does not endanger passenger safety or fuel system components.

CAMERON

In lowest 10', holes need not be repaired provided load tapes are undamaged; above 10' <3/4" in longest dimension.

Basket damage – horizontal <3/4" in floor; <1/4" of thickness gone

LINDSTRAND BALLOONS

No damage to envelope fabric which is above the lower two nylon panels may be larger than ³/₄" in any one direction. No damage is permissible to load tapes, control lines or parachute valve rigging.

No damage to the basket that exceeds more than five strands of a basket wire broken, more than six broken consecutive strands in the woven floor is permissible. No damage to a plywood floor that is more than 10", visible from both sides, or the floor has separated from the lower stainless-steel frame is permissible.

HEAD

Maximum damage near mouth 12"; more than 72" from bottom of envelope, but below equator, not greater than 1"; above equator not greater than ½".

No damage listed for basket.

PICCARD

The manual only lists damage above the lower horizontal load tape. This damage must be less than 1". No damage limitations are given below the lower horizontal load tape.

No broken wicker allowed on basket which might affect passenger safety.

THUNDER & COLT

No damage to envelope may be greater than 1". Damage to basket is acceptable if "hand or foot size."

NATIONAL

No damage limitations listed.

KUBICEK

Any damage of the envelope fabric below the third horizontal load tape is permitted. The maximum size of an unrepaired tear or damage to the envelope fabric above the third horizontal load tape is 5mm (0.2 in).

ULTRAMAGIC

Damage to the fabric in the lower third of the envelope must be limited to an area affecting no more than 3 panels, though they may be completely damaged, and panels may be adjacent. Holes no greater than 10mm in diameter (e.g. cigarette burn) are permitted elsewhere on the envelope. These holes must not be within 25mm of a load tape, with no more than 5 in any one panel and no closer than 50 mm to each other. No more than 3 panels in the upper two-thirds of the envelope may have these small holes. No damage is permitted to any part of the burner, fuel or load suspension system.

Index

		COMMON LAUNCH AREA(S)	
2		Description 8	
۷		Launch Procedures	29
2D / 3D SCORING ALTITUDE BANDS	13	COMMON LAUNCH POINT(S)	8
2D / 3D SCORING ALTITUDES	13	COMMUNICATION	21
25 / 05 000111107121110520		COMMUNICATION TIMES	5, 9
		COMMUNICATION, replies to a complaint	21
3		Competition Division correspondence	6
O D CLIADE TACK (ODT)	45	COMPETITION NUMBERS	17
3-D SHAPE TASK (3DT)	45	Competition Operations Handbook (COH)	3
		Competition point penalties See penalty points	Ŭ
Α		COMPETITION STRUCTURE	13, 24
		COMPETITOR	15
ACCEPTANCE OF CODE OF CONDUCT, RULES AN	ID	COMPETITOR'S RIGHT TO COMPETE	15
REGULATIONS	15	COMPETITOR'S RIGHTS OF REPRESENTATION	15
ACKNOWLEDGEMENT	15	COMPLAINT	21
ACKNOWLEDGEMENT OF RESPONSIBILITY AND		CONDUCT	16, 47
ASSUMPTION OF RISK	6	Configuration See GPS Loggers	. •,
	9, 33	CONTEST AREA	8, 25
AIRWORTHINESS	17	CONTROL See LOSS OF CONTROL	-,
ALLOWABLE DAMAGE	50	CORRESPONDENCE	6
ALTIMETER	17	CREW, GROUND	32
ALTITUDE	13	CREW, PERSONS ON BOARD	32
ANGLE TASK (ANG)	45		-
APPEAL OF DECISION OF THE PROTEST JURY	22	D	
ASSESSED MARK	12	D	
ASSISTANCE, Complaints & Protests	21	damage, reporting of	17
ASSISTANCE, from persons on the ground	33	DAMAGE, to a balloon	17
AUTOMATIC FLIGHT CONTROLS	17	DANGEROUS FLYING	32
		DATES	6
В		Declaration methods	9
		DECLARATIONS BY COMPETITORS	35
backup See GPS Log	ggers	DEFINITION OF CHAMPION	00
BALLOON COLLISION		Championship Requirements	14
Collision, Balloon	32	DEGREE REFERENCE	25
Balloon Event Guidelines	3	DISEMBARKATION	33
BALLOON SIZE	12	DISTANCE INFRINGEMENTS	38
BALLOON, definition of	17	DOCUMENTATION	14
BALLOON, designation of	17	DRIVING	33
BASKET	17	DRIVING LAW	8
BEHAVIOR	32	DROPPING OBJECTS	32
Blue PZ See Prohibited Zones		2.1.0.1.1.1.0.02020.10	
boundary of the Launch Area See Individual Launch Ar		-	
BRIEFING, GENERAL	27	Ł	
BRIEFING, SUPPLEMENTAL	27	EARTH TO BE FLAT	25
BRIEFING, TASK	27		
		ELBOW (ELB) ENGLISH WORDING, interpretation of	44 14
С		·	
C		ENTRY ACKNOWLEDGEMENT	, 15, 27 15
CALCULATED RATE OF APPROACH TASK (CRT)	43	ENTRY for task	27
CHAMPION, definition of	14	Envelope to envelope contact	32
CHIEF SCORER	19	EVENT DIRECTOR	19
CLEARING See LAUNCH AREA CLEARING		RESPONSIBILITIES, Event Director	
CLEARING GOAL/TARGET AREA	32		19
CLOSING ENTRY DATE	6	EVENT OFFICAL BEOLUBEMENTS	2
Code of Conduct See Conduct and Appendix A,		EVENT OFFICAL REQUIREMENTS	3
See Conduct and Appendix A			
CODE OF CONDUCT	47		
CODE OF CONDUCT, RULES AND REGULATIONS	15		
COLD INFLATION	29		
COLLISION	32		

F		LANDING, AT WILL	34
•		LANDING, CONTEST	34
FAA Monitor.		LANDINGS	34
FAA consultation	38	LANDOWNER See PERMISSION TO RETRIEVE	
FARs38		LANDOWNER RELATIONS LANDOWNER, definition	48 32
FEMALE See Special invitational sporting ev	ents,	LANDOWNER'S PERMISSION	8, 29
See Special invitational sporting events FLIGHT CREW	10	LATE ENTRY See Entry	0, 20
FLIGHT CREW FLIGHT REPORT FORM (FRF)	24	Late take-off See Launch Period	
flown in the order	26	LAUNCH AREA, CLEARING	31
FLY IN (FIN)	42	LAUNCH, DIRECTORS	30
Fly On See Declaration Methods		LAUNCH, PERIOD	30
FLY ON (FON)	42	LAUNCH, procedures when directors are optional	31
FUEL17		LAUNCH, procedures with compulsory directors	30
		LAUNCHING, ORDER LEAST TIME TASK (LTT)	30 46
G		LIABILITY TO THIRD PARTIES	15
	_	LIABILITY, RELEASE OF	15
GOAL CENTER	9	LIVESTOCK AND CROP	8, 32
GOAL, definition	35 35	LOCATION OF OFFICIAL NOTICE BOARD	5, 9
goal, none noted sithin 100 meters GOAL, SELECTED BY A COMPETITOR	35 35	Logger See GPS Loggers	
GOAL/TARGET See CLEARING GOAL/TARGET A		LOSS OF CONTROL	31
GOALS SELECTED BY A COMPETITOR	9	LOST MARKER	12
goals, predetermined	35		
GORDON BENNETT MEMORIAL (GBM)	43	M	
GPS FINANCIAL RESPONSIBILITY	24	MAR COORDINATES	40.05
	5, 10	MAP COORDINATES MAPS	13, 25 25
GPS LOGGERS, handling of	24	MARK, definition of	5, 36
GPS-LOGGER, failure of GPS-LOGGERS	24 24	MARK, VALID	37
GROUND CONTACT	24 34	MARKER MEASURING AREA (MMA)	37
GROUND CONTACT 1	34	Marker order	26
GROUND CONTACT 2	34	MARKER, definition	35
GROUP A See Ranking Order		MARKER, FREE DROP	36
GROUP B See Ranking Order		MARKER, GRAVITY DROP	36
GROUP C See Ranking Order, See Ranking Order		MARKER, INTERFERENCE WITH	36
		MARKER, LOST MARKER, RELEASE	36 35
Н		MARKER, SEARCH PERIOD	36
		MAXIMUM DISTANCE (XDI)	45
Handling See GPS Loggers	40	MAXIMUM DISTANCE DOUBLE DROP (XDD)	45
HARE AND HOUNDS (HNH) HESITATION WALTZ (HWZ)	43 42	MAXIMUM DISTANCE TIME (XDT)	45
HESTATION WALTZ (HWZ)	42	MEASURING	41
1		MIDAIR COLLISION	32
		MINIMUM DISTANCE (MDT)	44
INDIVIDUAL LAUNCH AREAS	29	MINIMUM DISTANCE DOUBLE DROP (MDD) MODIFICATION OF RULES	45 26
Individual Launch Point (ILP)	29	MOST TIME TASK (MTT)	46
INSURANCE	7	moor rime more (in r)	.0
International or Special invitational sporting events	15	N	
invalid goal	35	IN	
		NATIONAL ELIGIBILITY QUALIFICATION	6
J		National Ranking System	3, 14, 40
JUDGE DECLARED GOAL (JDG)	42		
JUNIOR See Special invitational sporting events	42	0	
Junior Championship See Flight Crew		OD IFOTIVEO	
JURY APPROVAL OF SCORES AND PRIZE GIVING	22	OBJECTIVES OBJECTIVES OF EVENT	14 14
JURY DUTIES AND COMPOSITION	19	OBSTRUCTION	30
Jury President Chairman	19		9, 22, 23
		OFFICIALS See TARGET OF	
L		ORGANIZATION	6
LAND DUN (LDA)	4.4	OUT OF BOUNDS	8, 25
LAND RUN (LRN)	44		
landing before sunset landing in MMA	34 34		
landing in MiviA landing near goal/target	34 34		
.aa.ig iloai goaraigot	J.		

P		SANCTION	3, 6
		SCORE, Definition of	39
PARTICIPATION	6	SCORE, PROVISIONAL, OFFICIAL, FINAL	39
PENALTIES See DISTANCE INFRINGEMENTS	200	SCORE, PUBLICATION OF SCORES, TOTAL	39 41
Penalties related to the landing	26 26	Scoring See GPS Loggers	41
Penalties related to the take-off PENALTIES, SERIOUS INFRINGEMENTS	26	SCORING AIR SPACE	37
UNSPORTING BEHAVIOR	38	SCORING ALTITUDES See 2D/3D Scoring Altit	
PENALTIES, UNSPECIFIED	38	SCORING AREA 37	
PENALTY POINTS	38	SCORING FORMULA	13
PERMISSION TO RETRIEVE	34	SCORING PERIOD	37
PERSONNEL	6	SERIOUS INFRINGEMENTS, UNSPORTING	
PERSONS ON BOARD See CREW		BEHAVIOR See Code of Conduct	
Pilot declarations, late	35	sharp objects	17
PILOT DECLARED GOAL (PDG)	42	SHORTENED TIME LIMITS	21 44
Pilot Declared Goals See Declaration Methods	•	SHORTEST FLIGHT (SFL) SIGNALS, LAUNCH	30
PLACE POINTS FORMULA POSITIONAL SCORING	6 40, 41	SIGNALS, POINT	29
POINTS FORMULA, POSITIONAL SCORING POINTS FORMULA, PROPORTIONAL SCORING	40, 41	solo flight	32
POSITIONAL SCORING See POINTS FORMULA, See	_	Special invitational sporting events	15
POINTS FORMULA		STEWARDS	19
PRECISION	41		
PROHIBITED ZONES	25	Т	
PROOF OF RULES VIOLATION	38	•	
Propane Refueling	49	TAKE-OFF, ABORTED	31
PROPORTIONAL SCORING See POINTS FORMUL		TAKE-OFF, point	31
PROTEST	21	TAKE-OFF, VALID	31
PROTEST FEE DEPOSIT values of	6	TARGET	35
PROTEST FEE DEPOSIT, return of	22 30	TARGET OFFICIALS	37
PUBLIC ADDRESS PUBLICATION TIMES ON THE LAST FLYING DAY		task cancelation Task point penalties See penalty points	5, 26
PUBLICATION, of a complaint	21	TASK, DATA	27
PZ LIST	8	TASK, PROGRAM	26
PZ's, in force	25	TASK, SELECTION	26
PZ's, infringement	25		5, 26
		TASKS, MULTIPLE	26
Q		TECHNICAL SUPPORT OFFICERS	20
4			2, 21
QUALIFICATION	15	TIME, ADEQUATE	30
Quick-release tie-offs	29	TIME, EXTENSION OF	30 28
		TIME, OFFICIAL TITLE	∠o 6
R		Track data See GPS Loggers	U
		TRACK POINT, definition of	37
RACE TO AN AREA (RTA)	44	TRACK POINT, VALID	37
RANKING ORDER RECALL PROCEDURE	39	TREATMENT OF PROTESTS	22
RECALL PROCEDURE Red PZ See Prohibited Zones	9, 33		
Red Road PZ See Prohibited Zones		U	
RELEASE OF LIABILITY	15		
	, 15, 24	U.S. NATIONALS ELIGIBILITY RULES	3
RESULT	39		
RETRIEVE	5, 17	V	
Retrieve Crew	17		
Retrieve vehicles	5, 18	VEHICLES	29
revised pilot declaration	35		
RULE CHANGES FOR 2017	5	W	
RULES See MODIFICATION OF RULES	00	MATEROLUB DOMAL (MACC)	40
rules, variable	26	WATERSHIP DOWN (WSD)	43
_		Women's Championship See Flight Crew	
S		V	
SAFETY	15, 19	Υ	
SAFETY OFFICER	15, 19	Yellow PZ See Prohibited Zones	
CALLET OFFICER	10	TOHOW I Z OOCT TOTHDILEG ZOHES	